

Claims and Billing Manual

AmeriHealth Caritas Next and First Choice Next are individual and family health plans offered both on and off the Health Insurance Marketplace.





www.amerihealthcaritasnext.com

www.firstchoicenext.com

AmeriHealth Caritas Next and First Choice Next are individual and family health plans offered both on and off the Health Insurance Marketplace by certain companies within the AmeriHealth Caritas Family of Companies. AmeriHealth Caritas Next is offered by AmeriHealth Caritas VIP Next, Inc., in Delaware; AmeriHealth Caritas Florida, Inc., in Florida; and AmeriHealth Caritas North Carolina, Inc., in North Carolina. First Choice Next is offered by Select Health of South Carolina, Inc., in South Carolina.

This Provider Claims and Billing Manual is subject to change. Changes based on plan, state, or federal requirements may be made at any time.

Table of Contents

Intro	4
Use the Correct Payer ID when Filing Claims	4
Claim Filing	4
Claims filed with the Plan are subject to the following procedures:	4
Claim Mailing Instructions	5
Claim Filing Deadlines	<i>6</i>
Exceptions	<i>6</i>
Adjustments	<i>6</i>
Claim Disputes	7
How to file a Claim Dispute	7
Refunds for Claims Overpayments or Errors	7
Claim Form Field Requirements	10
Required Fields (CMS 1500 Claim Form):	10
Required Fields (UB-04 Claim Form):	27
Special Instructions and Examples for CMS 1500, UB-04 and EDI Claim Submissions	62
I. Supplemental Information	62
II. Provider Preventable Conditions Payment Policy and Instructions for Submission of Indicators for Primary and Secondary Diagnoses	
Common Causes of Claim Processing Delays, Rejections or Denials	69
Electronic Claims Submission (EDI)	74
Electronic Claims	74
Hardware/Software Requirements	75
Specific Data Record Requirements	76
Electronic Claim Flow Description	76
Invalid Electronic Claim Record Rejections/Denials	77
Plan Specific Electronic Edit Requirements	77
Exclusions	78
Common Rejections	79
Electronic Claim Payment Options	83
Virtual Credit Card (VCC)	83
Electronic Funds Transfers (EFT)	83
MedPay (MPX)	84
Paper	84
Electronic Remittance Advice (ERA)	84

Tips for Accurate Diagnosis Coding: How to Minimize Retrospective Chart Review	85
Why are retrospective chart reviews necessary?	85
What is the significance of the ICD-10-CM Diagnosis code?	85
Have you coded for all chronic conditions for the member?	85
Physician Communication Tips	86
Supplemental Information	87
Ambulance	87
Anesthesia	88
Audiology	88
Chemotherapy	88
Chiropractic Care	89
Dialysis	89
Durable Medical Equipment	89
Family Planning	89
Sterilization	89
Home Health Care (HHC)	90
Infusion Therapy	90
Injectable Drugs	90
Maternity	90
Multiple Surgical Reduction Payment Policy	90
Physical/Occupational and Speech Therapies	91
Provider Preventable Conditions and Critical Incidents	91
Provider Preventable Conditions Reimbursemet	92
Health Care Acquired Conditions	92
Other Provider Preventable Conditions	92
Reporting Critical Incidents	93
Reporting Provider Preventable Conditions	94
Reimbursement Policy	94
Termination of Pregnancy	95
Most Common Claims Errors for CMS-1500	96
Most Common Claims Errors for UB-04	98
NOTES	100

Intro

AmeriHealth Caritas Next and First Choice Next, hereafter referred to as the Plans (where appropriate), are required by state and federal regulations to capture specific data regarding services rendered to its members. All billing requirements must be adhered to by the provider in order to ensure timely processing of claims.

Use the Correct Payer ID when Filing Claims

Please be aware that the AmeriHealth Caritas Family of Companies operates numerous health plans in your state. To promote prompt payment, please be careful to charge your claim to the correct AmeriHealth Caritas Next or First Choice Next payer ID. See below.

AmeriHealth Caritas Next and First Choice Next Plan Payer IDs									
Plan	Plan AmeriHealth AmeriHealth AmeriHealth First Choice Next								
	Caritas Next	Caritas Next	Caritas Next	(South Carolina)					
	(Delaware) (Florida) (North Carolina)								
Payer ID	47073	45408	83148	57103					

Claim Filing

When required data elements are missing or are invalid, claims will be <u>rejected</u> by the Plan for correction and re-submission.

Claims for billable and capitated services provided to Plan members must be submitted by the provider who performed the services.

Claims filed with the Plan are subject to the following procedures:

- Verification that all required fields are completed on the CMS 1500 or UB-04 forms.
- Verification that all Diagnosis and Procedure Codes are valid for the date of service.
- Verification of electronic claims against 837 edits at Change Healthcare™.
- Verification of member eligibility for services under the Plan during the time period in which services were provided.
- Verification that the services were provided by a participating provider or that the "out of plan" provider has received authorization to provide services to the eligible member.
- Verification that an authorization has been given for services that require prior authorization by the Plan.
- All 837 claims must be compliant with SNIP level 4 standards, with the execption of provider secondary identification numbers (Provider legacy, commercial, State ID, UPIN and Location Numbers).

Rejected claims are defined as claims with invalid or required missing data elements, such as the provider tax identification number, member ID number, that are <u>returned to the provider or EDI* source without registration in the claim processing system.</u>

- Rejected claims are not registered in the claims processing system and can be resubmitted as a new claim.
- Rejected claims are considered original claims when resubmitted, and timely filing limits (measured from the date of service) must be followed.

Denied Claims are registered in the claims processing system but do not meet requirements for payment under Plan guidelines. Denied claims must be resubmitted as a corrected claim.

- **Denied claims** must be resubmitted as a corrected claim within 365 calendar days from the date of service.
 - o Corrected and voided claims may be sent electronically or on paper.
 - The original claim number must be submitted as well as the correct frequency code:
 - You can find the original claim number from the 835 ERA, the paper Remittance Advice or from the claim status search in NaviNet®.
 - If you do not have the claim number, then you may need to wait for the original claim to be processed or conduct further research on NaviNet® to get the claim number.
 - If sent electronically, the *claim frequency code* (found in the 2300 Claim Loop in the field CLM05-3 of the HIPAA Implementation Guide for 837 Claim Files) may only contain the values '7' for the Replacement (correction) of a prior claim and '8' for the void of a prior claim. The value '6' should no longer be sent.
 - In addition, the submitter must also provide the original Plan claim number in *Payer Claim Control Number* (found in the 2300 Claim Loop in the REF*F8 segment of the HIPAA Implementation Guide for 837 Claim Files).

The requirements outlined above apply to claims submitted on paper or electronically.

Claim Mailing Instructions

If you are submitting claims in writing to the Plans, please use the appropriate state address:

Claims Mailing Instructions						
Plan			AmeriHealth	First Choice		
	Caritas Next	Caritas Next	Caritas Next	Next		
	(Delaware)	(Florida)	(North	(South		
			Carolina)	Carolina)		
Provider	PO BOX 7425	PO BOX 7344	PO Box 7412	PO BOX 7186		
Claims	London, KY 40742-	London, KY	London, KY,	London, KY 40742-		
Submission	7425	40742-7344	40742-7412	7186		

The plans encourages all providers to submit claims electronically. For those interested in electronic claim filing, contact your EDI software vendor or **Change Healthcare's Provider Support Line at 1-877-363-3666** to arrange transmission.

Any additional questions may be directed to the state appropriate EDI Technical Assistance Line indicated below: .

^{*}For more information on EDI, please refer to the section title Electronic Data Interchange (EDI) within this document.

EDI Technical Assistance								
Plan AmeriHealth AmeriHealth AmeriHealth First Choice No.								
	Caritas Next	Caritas Next	is Next Caritas Next (South					
	(Delaware) (Florida) (North Carolina)							
EDI	EDI 1-833-301-3377		1-855-266-0219	1-833-986-7277				
Technical								
Assistance								

Claim Filing Deadlines

Original invoices must be submitted to the Plan <u>within 180 calendar days</u> from the date services were rendered or compensable items were provided.

Re-submission of previously denied claims with corrections and requests for adjustments must be submitted <u>within 365 calendar days</u> from the date services were rendered or compensable items were provided.

Please allow for normal processing time before re-submitting a claim either through the EDI or paper process. This will reduce the possibility of your claim being rejected as a duplicate claim. Claims are not considered as received under timely filing guidelines if rejected for missing or invalid provider or member data.

Note: Claims must be received by the EDI vendor by 9:00 p.m. in order to be transmitted to the Plan the next business day.

Exceptions

When applicable, claims with Explanation of Benefits (EOBs) from primary insurers must be submitted within 60 days of the date of the primary insurer's EOB (claim adjudication).

Adjustments

Claims with issues where resolution does not require complete re-submission of a claim may be adjusted. Adjusted claims cannot involve changing any field on a claim (for example an incorrect code). To complete an adjustment, you may open a claims investigation via NaviNet with the claims adjustment inquiry function. Or, requests for adjustments may be submitted by telephone to the state apporpriate Provider Claims Services number indicated below:.

Provider Claims Services							
Plan	Plan AmeriHealth AmeriHealth AmeriHealth						
Caritas Next		Caritas Next	Caritas Next	(South Carolina)			
(Delaware)		(Florida) (North Carolin					
Provider 1-833-301-3377		1-833-983-3577	1-855-266-0219	1-833-986-7277			
Services							

Electronically:

Mark claim frequency code "7" and use CLM05-3 to report claim adjustments electronically. Include the original claim number.

Claim Disputes

How to file a Claim Dispute

Claims Disputes may be filed electronically for AmeriHealth Caritas Next and First Choice Next through NaviNet by accessing the **Forms and Dashboards** function.

Follow these step-by-step instructions:

How to file a claims dispute

- 1. Log in to NaviNet at navinet.navimedix.com.
- **2.** Find **Health Plans** in the top navigation bar.
- 3. Select either AmeriHealth Caritas Next or First Choice Next from the drop down.
- **4.** Navigate to the **Workflows for this plan** in the upper left-hand navigation menu
- 5. Click on the **Forms and Dashboards** link
- **6.** Navigate to Appeals and **Claim Dispute** section
- 7. You will be given two choices: "Appeals on Behalf of a Member" or "Claims Dispute".
- 8. Select "Claims Disputes"
- **9.** Complete the appropriate form
- **10.** Click submit

<u>Written outpatient</u> and inpatient medical claim disputes must be submitted to the state appropriate address and include the correct Payer ID:

Claims Dispute Mailing Instructions							
Plan	AmeriHealth	AmeriHealth	AmeriHealth First Choi				
	Caritas Next	Caritas Next	Caritas Next	Next			
	(Delaware)	(Florida)	(North	(South			
		Carolina)					
Provider	PO BOX 7425	PO BOX 7344	PO Box 7412	PO BOX 7186			
Disputes	London, KY 40742-	London, KY	London, KY,	London, KY 40742-			
	7425	40742-7344	40742-7412	7186			
Payer ID	47073	45408	83148	57103			

Refunds for Claims Overpayments or Errors

The Plans. CMS and your state's Department of Insurance (DOI) encourage providers to conduct regular self-audits to ensure accurate payment.

The Plans'funds that were improperly paid or overpaid must be returned. If the provider's practice determines that it has received overpayments or improper payments, the provider is required to make arrangements to return the funds to the Plan within sixty (60) days or follow the State's protocols for returning improper payments or overpayment.

Contact Provider Services at the state appropriate phone number indicated below to arrange the repayment.

	Provider Services Phone Number						
Plan	AmeriHealth Caritas Next	AmeriHealth Caritas Next	AmeriHealth Caritas Next	First Choice Next (South Carolina)			
	(Delaware)	(Florida)	(North Carolina)				
Provider 1-833-301-3377 Services		1-833-983-3577	1-855-266-0219	1-833-986-7277			

There are two ways to return overpayments to the Plan:

- 1. Have the Plan deduct the overpayment/improper payment amount from future claims payments.
- 2. Submit a check for the overpayment/improper amount directly to:

Provider Refunds						
Plan	AmeriHealth	AmeriHealth	AmeriHealth	First Choice		
	Caritas Next	Caritas Next	Caritas Next	Next		
	(Delaware)	(Florida)	(North	(South		
			Carolina)	Carolina)		
Provider	PO BOX 7425	PO BOX 7344	PO Box 7412	PO BOX 7186		
Refunds	London, KY 40742-	London, KY	London, KY,	London, KY 40742-		
	7425	40742-7344	40742-7412	7186		

Please include the member's name and ID, date of service, and Claim ID.

回常回 回於型 HEALTH INSURANCE CLAIM FORM				
APPROVED BY NATIONAL UNIFORM CLAIM COMMITTEE (NUCC) 02/12				
PICA MEDICARE MEDICAID TRICARE CHAMPY.	A GROUP SECA OTHER	1a. INSURED'S LO. NUMBER		PICA (For Program in Item 1)
(Medicare#) (Medicaid#) (ID#/DoD#) (Member A	REALTH PLAN BLK LING	la. Nooned St.o. Nomber		(For Programm tiam 1)
2, PATIENT'S NAME (Last Name, First Name, Middle Initial)	3. PATIENT'S BIRTH DATE SEX	4, INSURED'S NAME (Last Nam	e, First Name	Middle Initial)
5. PATIENT'S ADDRESS (No., Street)	6. PATJENT RELATIONSHIP TO INSURED Solf Spouse Child Other	7. INSURED'S ADDRESS (No.,	Stroot)	
CITY STATE	8. RESERVED FOR NUCC USE	CITY		STATE
ZIP CODE TELEPHONE (Include Area Code)		ZIP CODE	TELEPHON	E (Include Area Code)
9, OTHER INSURED'S NAME (Last Name, First Name, Middle Initial)	10, IS PATIENT'S CONDITION RELATED TO:	11.INSURED'S POLICY GROUP	P OR FECA N	UMBER
a. OTHER INSURED'S POJCY OR GROUP NUMBER	a, EMPLOYMENT? (Current or Previous)	INSURED'S DATE OF BIRTH		SEX F NAME
b. RESERVED FOR NUCC USE	b. AUTO ACCIDENT? PLACE (State)	b. OTHER CLAIM ID (Designing	A	
c. RESERVED FOR NUCC USE	c, OTHER ACCIDENT?	c. INSURANCE PLAN NAME OF	PROGRAMI	NAME
d. INSURANCE PLAN NAME OR PROGRAM NAME	10t. CLAIM CODES (Designated by NUCC)	d. IS THERE ANOTHER HEALT	H BENEFIT P	LAN?
READ BACK OF FORM BEFORE COMPLETING	A SIGNING THIS FORM.	YES NO		te items 9, 9a, and 9d, SIGNATURE Lauthorize
 PATJENT'S OR AUTHORIZED PERSON'S SIGNATURE. Lauthorize the to process this claim. I also request payment of government benefits either below. 	referes of any medical or other information necessary to myself or to the party who accepts assignment	payment of medical benefits services described below.		
SIGNED	DATE	SIGNED		,
MM DD YY QUAL.	OTHER DATE MM DD YY	16, DATES PATIENT UNABLE T	TO	
	NPI	18. HOSPITALIZATION DATES MM DO Y	RELATED TO	
19. ACCITIONAL CLAIM INFORMATION (Designated by NUCC)		20. OUTSIDE LAB? YES NO	\$ 0	HARGES
21. DIAGNOSIS OR NATURE OF JULINESS OR JULIURY Rejain & 2 to serv	ICO Ind.	22. RESUBMISSION CODE	OFIGINAL F	REF. NO.
E.L. G.L	D. L.	23. PRIOR AUTHORIZATION N	JMBER	
	DURES, SERVICES, OR SUPPLIES E.	F. G.	Н, І.	J.
MM DO YY MM DD YY SERVICE EMG CPT/HCP	in Unusual Circumstances) DIAGNOSIS CS MODIFIER POINTER	S CHARGES UNITS	Harry ID. Han QUAL	RENDERING PROVIDER ID, #
			NPI	
			NPI	
			NPI	REDERING PROVIDER ID. #
			NPI	
		!!!		
			NP	
25, FEDERAL TAX I,D, NUMBER SSN EIN 26, PATIENTS A	e-or gove, claims, see baco		, AMOUNT P	
31. SIGNATURE OF PHYSICIAN OR SUPPLIER NICLUDING DEGREES OR CREDENTIALS (I certify that the statements on the reverse apply to this bill and are made a part thereof.)	CILITY LOCATION INFORMATION	\$ 33. BILLING PROVIDER INFO 8)
SIGNED DATE a. NI	a a	a. NPI b.		,
NUCC Instruction Manual available at: www.nucc.org	PLEASE PRINT OR TYPE	APPROVED O	MB-0938-	1197 FORM 1500 (02-12)

CMS 1500 Health Insurance Claim Form

Claim Form Field Requirements

The following charts describe the required fields that must be completed for the standard Centers for Medicare & Medicaid Services (CMS) CMS 1500 or UB-04 claim forms, for claims submitted to the Plans the field is required without exception, an "R" (Required) is noted in the "Required or Conditional" box. If completing the field is dependent upon certain circumstances, the requirement is listed as "C" (Conditional) and the relevant conditions are explained in the "Instructions and Comments" box.

The CMS 1500 claim form must be completed for all professional medical services, and the UB-04 claim form must be completed for all facility claims. **All original/initial claims must be submitted within the required filing deadline of 180 days from the date of service**.

Although the following examples of claim filing requirements refer to paper claim forms, claim data requirements apply to all claim submissions, regardless of the method of submission (electronic or paper).

Required Fields (CMS 1500 Claim Form):

*Required [R] fields must be completed on all claims. Conditional [C] fields must be completed if the information applies to the situation or the service provided. Refer to the NUCC or NUBC Reference Manuals for additional information.

Field #	Field Description	Instructions and Comments	Required or Conditional*	Loop ID	Segment	Notes
N/A	Carrier Block			2010BB	NM103 N301 N302 N401 N402 N403	
1	Insurance Program Identification	Check only the type of health coverage applicable to the claim. This field indicates the payer to whom the claim is being filed.	R	2000B	SBR09	Titled Claim Filing Indicator code in 837P.
1 a	Insured I.D. Number	Health Plan's member identification number. If submitting a claim for a newborn who does not have an identification number, enter the mother's ID number. Enter the member's ID number exactly the way it appears on their Plan-issued ID card.	R	2010BA	NM109	Titled Subscriber Primary Identifier in 837P.

	-1500 Claim Field Description	Form Instructions and Comments	Required or Conditional*	Loop ID	Segment	Notes
2	Patient's Name (Last, First, Middle Initial)	Enter the patient's name as it appears on the member's Health Plan ID card. If submitting a claim for a newborn who does not have an identification number, enter "Baby Girl" or "Baby Boy" and last name.	R	2010CA or 2010BA	NM103 NM104 NM105 NM107	
3	Patient's Birth Date / Sex	MMDDYY / M or F If submitting a claim for a newborn, enter "newborn" and DOB/Sex.	R	2010CA or 2010BA	DMG02 DMG03	Titled Gender in 837P.
4	Insured's Name (Last, First, Middle Initial)	Enter the patient's name as it appears on the member's Health Plan ID card, or Enter the newborn's name when the patient is a newborn.	R	2010BA	NM103 NM104 NM105 NM107	Titled Subscriber in 837P.
5	Patient's Address (Number, Street, City, State, Zip+4) Telephone (include area code)	Enter the patient's complete address and telephone number. (Do not punctuate the address or phone number.)	R	2010CA	N301 N401 N402 N403 N404	
6	Patient Relationship To Insured	Always indicate self unless covered by someone else's insurance.	R	2000B 2000C	SBR02 PAT01	Titled Individual Relationship code in 837P.
7	Insured's Address (Number, Street, City, State, Zip+4 Code) Telephone	If same as the patient, enter "Same". Otherwise, enter insured's information.	С	2010BA	N301 N302 N401 N402 N403	Titled Subscriber Address in 837P.

CMS	5-1500 Claim	Form				
Field #	Field Description	Instructions and Comments	Required or Conditional*	Loop ID	Segment	Notes
	(Include Area Code)					
8	Reserved for NUCC use	N/A	Not Required	N/A	N/A	N/A
9	Other Insured's Name (Last, First, Middle Initial)	Refers to someone other than the patient. Completion of fields 9a through 9d is Required if patient is covered by another insurance plan. Enter the complete name of the insured.	С	2330A	NM103 NM104 NM105 NM107	If patient can be uniquely identified to the other provider in this loop by the unique member ID then the patient is the subscriber and identified in this loop. Titled Other Subscriber Name in 837P.
9a	Other Insured's Policy Or Group #	Required if # 9 is completed.	С	2320	SBR03	Titled Group or Policy Number in 837P.
9b	Reserved for NUCC use	N/A	Not Required	N/A	N/A	Does not exist in 837P.
9c	Reserved for NUCC use	N/A	Not Required	N/A	N/A	Does not exist in 837P.
9d	Insurance Plan Name Or Program Name	Required if # 9 is completed. List name of other health plan, if applicable. Required when other insurance is available. Complete if more than one other	С	2320	SBR04	Titled other insurance group in 837P.

	-1500 Claim Field Description	Form Instructions and Comments	Required or Conditional*	Loop ID	Segment	Notes
		Medical insurance is available, or if 9a completed.				
10a, b,c	Is Patient's Condition Related To:	Indicate Yes or No for each category. Is condition related to: a) Employment b) Auto Accident c) Other Accident	R	2300	CLM11	Titled related causes code in 873P.
10d	Claim Codes (Designated by NUCC) Please Note: EPSDT is a Medicaid program and does NOT apply to Individual and Family Health Plans offerred on and off the Health Insurance Marketplace.	To comply with EPSDT reporting requirements, continue to use this field to report EPSDT referral codes as follows: YD – Dental (Required for Age 3 and above) YO – Other* YV – Vision YH – Hearing YB – Behavioral YM – Medical For all other claims enter new Condition Codes as appropriate. Available 2-digit Condition Codes include nine codes for abortion services and four codes for worker's compensation. Please refer to NUCC for the complete list of codes. Examples include: • AD – Abortion Performed due to a Life Endangering Physical Condition Caused by, Arising from or Exacerbated by the Pregnancy Itself • W3 – Level 1 Appeal	C	2300	NTE	NTE 01 position — input "ADD" Upper case/capital format. NTE 02 position — first six character input "EPSDT=" (upper case/capital format where the sixth character will be the = sign. Input applicable referral directly after "="

CMS	-1500 Claim	Form				
Field #	Field Description	Instructions and Comments	Required or Conditional*	Loop ID	Segment	Notes
						For multiple code entries: Use "_" (underscore) to separate as follows: NTE*ADD*E PSDT=YD_Y M_YO~
11	Insured's Policy Group Or FECA #	Required when other insurance is available. Complete if more than one other Medical insurance is available, or if "yes" to 10a, b, and c. Enter the policy group or FECA number.	С	2000B	SBR03	Titled Subscriber Group or Policy # in 837P.
11a	Insured's Birth Date / Sex	Same as # 3. Required if 11 is completed.	С	2010BA	DMG02 DMG03	Titled Subscriber DOB and Gender on 837P.
11b	Other Claim ID	Enter the following qualifier and accompanying identifier to report the claim number assigned by the payer for worker's compensation or property and casualty: • Y4 – Property Casualty Claim Number Enter qualifier to the left of the vertical, dotted line; identifier to the right of the vertical, dotted, dotted line.	С	2010BA	REF01 REF02	Titled Other Claim ID in 837P.
11c	Insurance Plan Name Or Program Name	Enter name of Health Plan. Required if 11 is completed.	С	2000B	SBR04	Titled Subscriber Group Name in 837P.
11d	Is There Another	Y or N by check box.	R	2320		Presence of Loop 2320 indicates Y

CMS	-1500 Claim	Form				
	Field Description	Instructions and Comments	Required or Conditional*	Loop ID	Segment	Notes
	Health Benefit Plan?	If yes, indicate Y for yes. If yes, complete # 9 a-d.				(yes) to the question on 837P.
12	Patient's Or Authorized Person's Signature	On the 837, the following values are addressed as follows at Change Healthcare: "A", "Y", "M", "O" or "R", then change to "Y", else send "I" (for "N" or "I").	R	2300	CLM09	Titled Release of Information code in 837P.
13	Insured's Or Authorized Person's Signature		С	2300	CLM08	Titled Benefit Assignment Indicator in 837P.
14	Date Of Current Illness Injury, Pregnancy (LMP)	MMDDYY or MMDDYYYY Enter applicable 3-digit qualifier to right of vertical dotted line. Qualifiers include: • 431 – Onset of Current Symptoms or Illness • 439 – Accident Date • 484 – Last Menstrual Period (LMP) Use the LMP for pregnancy. Example: 14. DATE OF CURRENT ILLNESS, INJURY, or PREGNANCY (LMP) 09 30 2005 QUAL 431	С	2300	DTP01 DTP03	Titled in the 837P: Date – Onset of Current Illness or Symptom Date – Last Menstrual Period
15	Other Date	MMDDYY or MMDDYYYY Enter applicable 3-digit qualifier between the left-hand set of vertical dotted lines. Qualifiers include: • 454 – Initial Treatment • 304 – Latest Visit or Consultation • 453 – Acute Manifestation of a Chronic Condition	С	2300	DTP01 DTP03	Titled in the 837P: Date – Initial Treatmen t Date Date – Last Seen

CMS	5-1500 Claim	Form				
Field #	Field Description	Instructions and Comments	Required or Conditional*	Loop ID	Segment	Notes
		 439 – Accident 455 – Last X-Ray 471 – Prescription 090 – Report Start (Assumed Care Date) 091 – Report End (Relinquished Care Date) 444 – First Visit or Consultation Example: Example: The Date Out of the properties of th				Date - Acute Manifestati on Date - Accident Date - Last X-ray Date Date - Hearing and Vision Prescription Date Date - Assumed and Relinquishe d Care Dates Date - Property and Casualty Date of First Contact If Patient Has Had Same or
16	Dates Patient		С	2300	DTP03	Similar Illness does not exist in 837P Titled
10	Unable To Work In Current Occupation			12300	03	Disability from Date and Work

CMS	-1500 Claim	Form				
Field #	Field Description	Instructions and Comments	Required or Conditional*	Loop ID	Segment	Notes
						Return Date in 837P.
172	Name Of Referring Physician Or Other Source	Required if a provider other than the member's primary care physician rendered invoiced services. Enter applicable 2-digit qualifier to left of vertical dotted line. If multiple providers are involved, enter one provider using the following priority order: 1. Referring Provider 2. Ordering Provider 3. Supervising Provider Qualifiers include: DN – Referring Provider DN – Ordering Provider DN – Ordering Provider Example: 17. NAME OF REFERRING PROVIDER OR OTHER SOURCE DN Jane A Smith MD	С	2310A (Referring) 2310D (Supervising) 2420E (Ordering)	NM 101 NM103 NM104 NM105 NM107	Titlad
17a	Other I.D. Number Of Referring Physician	Enter the Health Plan provider number for the referring physician. The qualifier indicating what the number represents is reported in the qualifier field to the immediate right of 17a. If the Other ID number is the Health Plan ID number, enter G2. If the Other ID number is another unique identifier, refer to the NUCC guidelines for the appropriate qualifier. The NUCC defines the following qualifiers: OB State License Number 1G Provider UPIN Number G2 Provider Commercial Number	C	2310A (Referring) 2010D (Supervising) 2420E (Ordering)	REF02	Titled Referring Provider Secondary Identifier, Supervising Provider Secondary Identifier, and Ordering Provider Secondary Identifier in 837P.

CMS	5-1500 Claim	Form				
Field #	Field Description	Instructions and Comments	Required or Conditional*	Loop ID	Segment	Notes
		LU Location Number (This qualifier is used for Supervising Provider only.) Required if # 17 is completed.				
17b	National Provider Identifier (NPI)	Enter the NPI number of the referring provider, ordering provider or other source. Required if #17 is completed.	R	2310D	NM109	Titled Referring Provider Identifier, Supervising Provider Identifier, and Ordering Provider Identifier in 837P.
18	Hospitalizatio n Dates Related To Current Services	Required when place of service is inpatient. MMDDYY (indicate from and to date)	С	2300	DPT01 DTP03	Titled Related Hospitalizati on Admission and Discharge Dates in 837P.

CMS	-1500 Claim	Form				
Field #	Field Description	Instructions and Comments	Required or Conditional*	Loop ID	Segment	Notes
19	Additional Claim Information	Enter additional claim information with identifying qualifiers as appropriate. For multiple items, enter three blank spaces before entering the next qualifier and data combination.	Required	2300	NTE PWK	
	(Designated by NUCC)	The NUCC defines the following qualifiers: OB State License Number IG Provider UPIN Number G2 Provider Commercial Number LU Location Number (This qualifier is used for Supervising Provider only.) N5 Provider Plan Network Identification Number SY Social Security Number X5 State Industrial Accident Provider Number Z2 Provider Taxonomy		2310 (Rendering Provider Taxonomy)	PRV03	
	(837P)	Claim Attachment Report Type codes in 837P defines the following qualifiers: O3 - Itemized Bill M1 - Medical Records for Hospital-Acquired Conditions (HAC) review O4 - Single Case Agreement (SCA)/Letter of Agreement(LOA) O5 - Advanced Beneficiary Notice (ABN) CK - Consent Form O6 - Manufacturer Suggested Retail Price /Invoice Price /Invoice O7 - Electric Breast Pump Request Form O8 - Child Medical Evaluation (CME) Checklist consent forms EB - EOBs - for 275 attachments should only be used for non-	Required	2300	PWK01	Claim Attachment Report Type codes in 837P

	-1500 Claim					
Field #	Field Description	Instructions and Comments	Required or Conditional*	Loop ID	Segment	Notes
20	Outside Lab	covered or exhausted benefit letter CT - Certification of the Decision to Terminate Pregnancy AM - Ambulance Trip Notes/Run Sheet If applicable, indicate Yes. (If patient had outside lab work completed.) Otherwise,	С	2400	PS102	
		leave blank.				
21	Diagnosis Or Nature Of Illness Or Injury. (Relate To 24E)	Enter the codes to identify the patient's diagnosis and/or condition. List no more than 12 ICD diagnosis codes. Relate lines A – L to the lines of service in 24E by the letter of the line. Use the highest level of specificity. Do not provide narrative description in this field. Note: Claims with invalid diagnosis codes will be denied for payment. External diagnosis or "E" codes are not acceptable as a primary diagnosis.	R	2300	HIXX-02 Where XX = 01, 02, 03, 04, 05, 06, 07, 08, 09, 10, 11, 12	
22	Resubmission Code and/or Original Ref. No	This field is required for resubmissions or adjustments/corrected claims. Enter the appropriate bill frequency code (7 or 8 – see below) left justified in the Submission Code section, and the Claim ID# of the original claim in the Original Ref. No. section of this field. • 7 – Replacement of Prior Claim • 8 – Void/cancel of Prior Claim	Required for resubmitted or adjusted claims.	2300 2300	CLM05-3 REF02 Where REF01 = F8	Titled Claim Frequency Code in the 837P. Titled Payer Claim Control Number in the 837P. Send the original claim number if this field is used.

CMS	5-1500 Claim	Form				
Field #	Field Description	Instructions and Comments	Required or Conditional*	Loop ID	Segment	Notes
23	Prior Authorization Number	Enter the referral or authorization number. Refer to the Provider Manual to determine if services rendered require an authorization.	С	2300	REF02 Where REF01 – G1	Titled Prior Authorizatio n Number in 837P.
	CLIA Number Locations	Laboratory Service Providers must enter CLIA number here for the location.			REF02 Where REF01 = 9F	Titled Referral Number in 837P.
		EDI claims: CLIA must be represented in the 2300 loop, REF02 element.			REF02 Where REF01 = X4	Titled CLIA Number in 837P.
24A	Date(s) Of Service	"From" date: MMDDYY. If the service was performed on one day leave "To" blank or re-enter "From" Date. See below for Important Note (instructions) for completing the shaded portion of field 24.	R	2400	DTP01 DTP03	Titled Service Date in 837P.
24B	Place Of Service	Enter the CMS standard place of service code. "00" for place of service is not	R	2300	CLM05-1	Titled Facility Code Value in 837P.
		acceptable.		2400	SV105	Titled Place of Service Code in 837P.
24C	EMG	This is an emergency indicator field. Enter Y for "Yes" or leave blank for "No" in the bottom (unshaded area of the field).	С	2400	SV109	Titled Emergency Indicator in 837P.
24D	Procedures, Services Or Supplies CPT/HCPCS Modifier	Procedure codes (5 digits) and modifiers (2 digits) must be valid for date of service. Note: Modifiers affecting reimbursement must be placed in the 1st modifier position	R	2400	SV101 (2- 6)	Titled Product/Serv ice ID and Procedure Modifier in 837P.

CMS	-1500 Claim	Form				
	Field Description	Instructions and Comments	Required or Conditional*	Loop ID	Segment	Notes
		*See additional information below for EDI requirements				
24E	Diagnosis Pointer	Diagnosis Pointer - Indicate the associated diagnosis by referencing the pointers listed in field 21 (1, 2, 3, or 4). Diagnosis codes must be valid ICD-10 codes for the date of service, and must be entered in field 21. Do not enter diagnosis codes in 24E. Note: The Plan can accept up to twelve (12) diagnosis pointers in this field. Diagnosis codes must be valid ICD codes for the date of service.	R	2400	SV107 (1- 4)	Titled Diagnostic Code Pointer in 837P.
24F	Charges	Enter charges. A value must be entered. Enter zero (\$0.00) or actual charged amount.	R	2400	SV102	Titled Line Item Charge Amount in 837P.
24G	Days Or Units	Enter quantity. Value entered must be greater than or equal to zero. Blank is not acceptable. (Field allows up to 3 digits.)	R	2400	SV104	Titled Service Unit Count in 837P.
24H	EPSDT Family	In Shaded area of field:	С	2300	CRC	
	Plan	AV - Patient refused referral;				
	Please Note: EPSDT is a Medicaid	<u>S2</u> - Patient is currently under treatment for referred diagnostic or corrective health problems;		2400	SV111 SV112	
	program and	NU - No referral given; or				
	does NOT apply to Individual and Family Health	ST - Referral to another provider for diagnostic or corrective treatment.				
	Plans offerred on and off the	In unshaded area of field:				
	Health	"Y" for Yes – if service relates to a				
	Insurance	pregnancy or family planning				
	Marketplace.					


CMS	-1500 Claim	Form				
Field #	Field Description	Instructions and Comments	Required or Conditional*	Loop ID	Segment	Notes
		"N" for No – if service does not relate to pregnancy or family planning				
241	ID Qualifier	If the rendering provider does not have an NPI number, the qualifier indicating what the number represents is reported in the qualifier field in 24I. OB State License Number IG Provider UPIN Number OB Provider Commercial Number LU Location Number If the rendering provider does have an NPI see field 24J below If the Other ID number is the Health Plan ID number, enter G2.	R	2310B	REF(01)	Titled Reference Identificatio n Qualifier in 837P. XX required for NPI in NM109.
24J	Rendering Provider ID	The individual rendering the service is reported in 24J. Enter the Provider Health Plan legacy ID number in the shaded area of the field. Use Qualifier G2 for Provider Health Plan legacy ID. Enter the NPI number in the unshaded area of the field. Use qualifier. Enter Taxonomy in shaded area ZZ Provider Taxonomy Box 19 can also be used for sending Rendering Provider taxonomy	R	2310B	NM109 PRV03	Change HealthCare will pass this ID on the claim when present. NPI Rendering provider taxonomy
25	Federal Tax ID Number SSN/EIN	Physician or Supplier's Federal Tax ID numbers.	R	2010AA	REF01	EI Tax SY SSN
					INLI [*] UZ	אוכט וכ

	-1500 Claim					
Field #	Field Description	Instructions and Comments	Required or Conditional*	Loop ID	Segment	Notes
26	Patient's Account No.	The provider's billing account number.	R	2300	CLM01	Titled Patient Control Number in 837P.
27	Accept Always indicate Yes. Assignment Total Charge Enter charges. A value must be entere		R	2300	CLM07	Titled Assignment or Plan Participation Code in 837P.
28	Total Charge	Enter charges. A value must be entered. Enter zero (0.00) or actual charges (this includes capitated services. Blank is not acceptable.	R	2300	CLM02	May be \$0.
29	Amount Paid	Required when another carrier is the primary payer. Enter the payment received from the primary payer prior to invoicing the Plan	С	2300	AMT02	Patient Paid Payer Paid
30	Reserved for NUCC Use		Not Required			
31	Signature Of Physician Or Supplier Including Degrees Or Credentials / Date	Actual signature is required.	R	2300	CLM06	Titled Provider or Supplier Signature Indicator on 837P.
32	Name and Address of Facility Where Services Were Rendered (If other than Home or Office)	Required unless #33 is the same information. Enter the physical location. (P.O. Box #'s are not acceptable here)	R	2310C	NM103 N301 N401 N402 N403	

CMS	5-1500 Claim	Form				
Field #	Field Description	Instructions and Comments	Required or Conditional*	Loop ID	Segment	Notes
32a.	NPI number	Required unless Rendering Provider is an Atypical Provider and is not required to have an NPI number.	R	2310C	NM109	Titled Laboratory or Facility Primary Identifier in the 837P.
32b.	Other ID#	Enter the Health Plan ID # (strongly recommended) Enter the G2 qualifier followed by the Health Plan ID # The NUCC defines the following qualifiers used in 5010A1: • OB State License Number • G2 Provider Commercial Number • LU Location Number Required when the Rendering Provider is an Atypical Provider and does not have an NPI number. Enter the two-digit qualifier identifying the non-NPI number followed by the ID number. Do not enter a space, hyphen, or other separator between the qualifier and number.	C Recommend ed	2310C	REF01 REF02	Titled Reference Identificatio n Qualifier and Laboratory or Facility secondary Identifier in 837P.
33	Billing Provider Info & Ph. #	Required – Identifies the provider that is requesting to be paid for the services rendered and should always be completed. Enter physical location; P.O. Boxes are not acceptable	R	2010AA	NM103 NM104 NM105 NM107 N301 N401 N402 N403 PER04	
33a.	NPI number	Required unless Rendering Provider is an Atypical Provider and is not required to have an NPI number.	R	2010AA	NM109	Titled Billing Provider Identifier in 837P.

CMS	-1500 Claim	Form				
Field #	Field Description	Instructions and Comments	Required or Conditional*	Loop ID	Segment	Notes
33b.	Other ID#	Enter the Health Plan ID # (strongly recommended) Enter the G2 qualifier followed by the Health Plan ID #	R	2000A	PRV03	Titled Provider Taxonomy Code in 837P.
	(Designated by NUCC)	The NUCC defines the following qualifiers: • OB State License Number • G2 Provider Commercial Number • LU Location Number • ZZ Provider Taxonomy Required when the Rendering Provider is an Atypical Provider and does not have an NPI number. Enter the two-digit qualifier identifying the non-NPI number followed by the ID number. Do not enter a space, hyphen, or other separator between the qualifier and number.		2010BB	REF02 where REF01 = G2	Titled Reference Identificatio n Qualifier and Billing Provider Additional Identifier in 837P.

Required Fields (UB-04 Claim Form):



UB-04 Claim Form

LIR-0	4 Claim Form						
Field	Field Description	Instructions and	Inpatient, Bill Types 11X, 12X, 21X, 22X, 32X Required	Outpatient, Bill Types 13X, 23X, 33X 83X Required or	Loon	Segment	Notes
#	, and Joseph Con	Comments	or Condi- tional*	Conditional *	2006	ocgc.ic	Notes
1	Unlabeled Field NUBC – Billing Provider Name, Address and Telephone Number	Service Location, no PO Boxes Left justified Line a: Enter the complete provider name. Line b: Enter the complete address Line c: City, State, and Zip code + 4 Line d: Enter the area code, telephone number.	R	R	2010 AA	NM1/85 N3 N4	Billing Provider Name Billing Provider Address
2	Unlabeled Field NUBC – Pay-to Name and Address	Enter Remit Address. No PO Boxes Enter the Facility Provider ID number. Left justified	R	R	2010 AB	NM1/87 N3 N4	Pay-To Name Pay-To Address
3a	Patient Control No.	Provider's patient account/control number	R	R	2300	CLM01	Patient's Control Number

Field #	Field Description Medical/Health	Instructions and Comments The number	Inpatient, Bill Types 11X, 12X, 21X, 22X, 32X Required or Conditional*	Outpatient, Bill Types 13X, 23X, 33X 83X Required or Conditional *	Loop	Segment REF02	Notes
	Record Number	assigned to the patient's medical/health record by the provider				where REF01 = EA	Reference Number
4	Type Of Bill	Enter the appropriate three or four - digit code. 1st position is a leading zero — Do not include the leading zero on electronic claims. 2nd position indicates type of facility. 3rd position indicates type of care. 4th position indicates billing sequence.	R	R	2300	CLM05	If Adjustment or Replacement or Void claim, include frequency code as the last digit. Include the frequency code by using bill type in loop 2300. Include the original claim number in loop 2300, segment REF01=F8 and REF02=the original claim number. (No dashes or spaces.)
5	Fed. Tax No.	Enter the number assigned by the federal government for	R	R	2010 AA	REF02 Where REF01 = EI	Pay to provider = Billing Prov use 2010AA Billing Provider Tax ID

LIB-0	4 Claim Form						
OB-0-	- Clailli FOITI		Inpatient, Bill Types 11X, 12X, 21X, 22X, 32X	Outpatient, Bill Types 13X, 23X, 33X 83X			
Field #	Field Description	Instructions and Comments	Required or Condi- tional*	Required or Conditional	Loop	Segment	Notes
		tax reporting purposes.					
6	Statement Covers Period From/Through	Enter dates for the full ranges of services being invoiced. MMDDYY	R	R	2300	DTP03 where DTP01 = 434	MMDDCCYY Statement Dates
7	Unlabeled Field	Not Used. Leave Blank.	N/A	N/A	N/A	N/A	N/A
8a	Patient Identifier	Patient Health Plan ID is conditional if number is different from field 60	R	R	2010 BA 2010 CA	NM109 where NM101 = IL NM109 where NM101 = QC	Patient =Subscriber Use 2010BA Subscriber ID Patient is not =Subscriber, Use 2010CA Patient ID
8b	Patient Name	Patient name is required. Last name, first name, and middle initial. Enter the patient name as it appears on the Health Plan ID card. Use a comma or space to	R	R	2010 BA 2010 CA	NM103, NM104, NM107 where NM101=IL NM103, NM104, NM107 where NM101 = QC	Patient =Subscriber Use 2010BA Subscriber Name Patient is not =Subscriber, Use 2010CA Patient Name

LID O	4 Claim Farms						
UB-04	4 Claim Form		Inpatient, Bill Types 11X, 12X, 21X, 22X, 32X	Outpatient, Bill Types 13X, 23X, 33X 83X			
Field #	Field Description	Instructions and Comments	Required or Condi- tional*	Required or Conditional	Loop	Segment	Notes
		separate the last and first names.					
		Titles (Mr., Mrs., etc.) should not be reported in this field.					
		Prefix: No space should be left after the prefix of a name e.g., McKendrick.					
		Hyphenated names: Both names should be capitalized and separated by a hyphen (no space).					
		Suffix: A space should separate a last name and suffix.					
		Newborns and Multiple Births: If submitting a claim for a newborn that does not have an identification					
		number, enter "Baby Girl" or "Baby Boy" and last name.					

UB-0	4 Claim Form						
			Inpatient, Bill Types 11X, 12X, 21X, 22X, 32X	Outpatient, Bill Types 13X, 23X, 33X 83X			
Field #	Field Description	Instructions and Comments	Required or Condi- tional*	Required or Conditional *	Loop	Segment	Notes
		Additional newborn billing information, including Multiple Births information, may be found within this document.					
9а-е	Patient Address	The mailing address of the patient 9a. Street Address 9b. City 9c. State 9d. ZIP Code + 4 9e. Country Code (report if other than USA)	R	R	2010 BA 2010 CA	N301, N302 N401, 02, 03, 04 N301, N302 N401, 02, 03, 04	Patient =Subscriber, Use 2010BA Subscriber Address Patient is not =Subscriber, Use 2010CA Patient Address
10	Patient Birth Date	The date of birth of the patient Right-justified; MMDDYYYY	R	R	2010 BA 2010 CA	DMG02	Subscriber Demographic Info
11	Patient Sex	The sex of the patient recorded at admission, outpatient	R	R	2010 BA	DMG03	Subscriber Demographic Info

UB-0	4 Claim Form						
			Inpatient, Bill Types 11X, 12X, 21X, 22X, 32X	Outpatient, Bill Types 13X, 23X, 33X 83X			
Field #	Field Description	Instructions and Comments	Required or Condi- tional*	Required or Conditional	Loop	Segment	Notes
		service, or start of care. M for male, F for female or U for unknown.			2010 CA		
12	Admission Date	The start date for this episode of care. For inpatient services, this is the date of admission. Right Justified	R	R	2300	DTP03 where DTP01=43 5	Required on inpatient. Admission date/HR
13	Admission Hour	The code referring to the hour during which the patient was admitted for inpatient or outpatient care. Left Justified	for bill types other than 21X.	R	2300	DTP03 where DTP/43/	Required on inpatient. Admission date/HR
14	Admission Type	A code indicating the priority of this admission/visit.	R	R	2300	CL101	Institutional Claim Code
15	Point of Origin for Admission or Visit	A code indicating the source of the referral for this admission or visit.	R	R	2300	CL102	Institutional Claim Code

UB-04	4 Claim Form						
			Inpatient, Bill Types 11X, 12X, 21X, 22X, 32X	Outpatient, Bill Types 13X, 23X, 33X 83X			
Field #	Field Description	Instructions and Comments	Required or Condi- tional*	Required or Conditional	Loop	Segment	Notes
16	Discharge Hour	Valid national NUBC Code indicating the discharge hour of the patient from inpatient care.	R	R	2300	DTP03 where DTP01=09 6	
17	Patient Discharge Status	A code indicating the disposition or discharge status of the patient at the end service for the period covered on this bill, as reported in Field 6.	R	R	2300	CL103	Institutional Claim Code
29	Accident State	The accident state field contains the two-digit state abbreviation where the accident occurred. Required when applicable.	С	С	2300	REF02 Where REF01 = LU	
30	Unlabeled Field	Leave Blank	N/A	N/A	N/A	N/A	Reserved for future use
31a,b - 34a,b	Occurrence Codes and Dates	Enter the appropriate occurrence code and date.	С	С	2300	HIXX-2 Where XX = 01, 02, 03, 04, 05,	HIXX-1 = BH

UB-04	4 Claim Form						
			Inpatient, Bill Types 11X, 12X, 21X, 22X, 32X	Outpatient, Bill Types 13X, 23X, 33X 83X			
Field #	Field Description	Instructions and Comments	Required or Condi- tional*	Required or Conditional *	Loop	Segment	Notes
		Code must be 01 – 69, or A0- A9 or B1. Dates must be in YYYYMMDD format. Required when applicable.				06, 07, 08, 09, 10, 11, 12	
35a,b - 36a,b	Occurrence Span Codes And Dates	A code and the related dates that identify an event that relates to the payment of the claim. Code must be 70 – 99 or M0-Z9. Dates must be in MMDDYY format. Required when applicable.	С	С	2300	HIXX-2 Where XX = 01, 02, 03, 04, 05, 06, 07, 08, 09, 10, 11, 12	HIXX-1 = BI
37a,b	EPSDT Referral Code Please Note: EPSDT is a Medicaid program and does NOT apply to Individual and Family Health Plans offerred on and off the Health	Required when applicable. Enter the applicable 2-character EPSDT Referral Code for referrals made or needed as a result of the screen.	C*	C*	2300	NTE	NTE 01 position – input "ADD" Upper case/capital format. NTE 02 position – first six character input "EPSDT=" upper case/capital format where the sixth

UB-04	4 Claim Form						
	J. G.		Inpatient, Bill Types 11X, 12X, 21X, 22X, 32X	Outpatient, Bill Types 13X, 23X, 33X 83X			
Field #	Field Description	Instructions and Comments	Required or Condi- tional*	Required or Conditional	Loop	Segment	Notes
	Insurance Marketplace.	YD – Dental *(Required for Age 3 and Above) YO – Other YV – Vision YH – Hearing YB – Behavioral YM – medical	C C C	C C C C			character will be the = sign. Input applicable referral directly after "=" For multiple code entries: Use "_" (underscore) to separate as follows: NTE*ADD*EPSD T=YD_YM_YO~
38	Responsible Party Name and Address	The name and address of the party responsible for the bill.	С	С	N/A	N/A	Not required Not mapped 837I
39a,b, c,d – 41a,b, c,d	Value Codes and Amounts	A code structure to relate amounts or values to identify data elements necessary to process this claim as qualified by the payer organization. Value Codes and amounts. If more than one	С	С	2300	HIXX-2 HIXX-5 Where XX = 01, 02, 03, 04, 05, 06, 07, 08, 09, 10, 11, 12	HIXX-1 = BE

	4.01						
UB-0	4 Claim Form		Inpatient, Bill Types 11X, 12X, 21X, 22X, 32X	Outpatient, Bill Types 13X, 23X, 33X 83X			
Field #	Field Description	Instructions and Comments	Required or Condi- tional*	Required or Conditional	Loop	Segment	Notes
		value code applies, list in alphanumeric order. Required when applicable. Note: If value code is populated then value amount must also be populated and vice versa. Please see NUCC Specifications Manual Instructions for value codes and descriptions. Documenting covered and non-covered days: Value Code 81 – non-covered days; 82 to report co-insurance days;					
		83- Lifetime reserve days. Code in the code portion and the Number of Days in the "Dollar" portion of the "Amount"					

UB-0	4 Claim Form Field Description	Instructions and	Inpatient, Bill Types 11X, 12X, 21X, 22X, 32X Required	Outpatient, Bill Types 13X, 23X, 33X 83X Required or	Loop	Segment	Notes
#		Comments	or Condi- tional*	Conditional *			
		section. Enter "00" in the "Cents" field.					
42	Rev. Cd.	Codes that identify specific accommodation , ancillary service or unique billing calculations or arrangements. Hospital: Enter the rev code that corresponds to the rev description in field 43. Refer to NUBC for valid rev codes. The last entry on the claim detail lines should be 0001 for total charges. PPED: Use the rev code that appears on the approved prior authorization letter for covered services.	R	R	2400	SV201	Revenue Code

Field #	4 Claim Form Field Description	Instructions and Comments	Inpatient, Bill Types 11X, 12X, 21X, 22X, 32X Required or Condi-	Outpatient, Bill Types 13X, 23X, 33X 83X Required or Conditional	Loop	Segment	Notes
"			tional*	*			
		LTC state facility: Use rev code 0100 for room and board, plus ancillary LTC non- state/assisted living: Use rev code 0101 for room and board, without ancillary. Use appropriate rev code for covered ancillary service. Leave of Absence codes: LTC – state and non-state facilities: Use LOA rev codes 0183, 0185 and 0189 as appropriate. Assisted Living Facilities: Use only 0189 as a LOA code, no payment is made for days billed with rev code 0189. Use for any days					

UB-0	4 Claim Form						
			Inpatient, Bill Types 11X, 12X, 21X, 22X, 32X	Outpatient, Bill Types 13X, 23X, 33X 83X			
Field #	Field Description	Instructions and Comments	Required or Condi- tional*	Required or Conditional *	Loop	Segment	Notes
		when patient is out of the facility for the entire day.					
43	Revenue Description	The standard abbreviated description of the related revenue code categories included on this bill. See NUBC instructions for Field 42 for description of each revenue code category. Use this field to enter NDC information. Refer to supplemental information section.	R	R	N/A	N/A	Not mapped 837I
44	HCPCS/Accommoda tion Rates/HIPPS Rate Codes	1. The Healthcare Common Procedure Coding system (HCPCS) applicable to ancillary service and	R	R	2400	SV202-2	SV202-1=HC/HP

LID A	4 Claim Farm						
UB-0	4 Claim Form		Inpatient, Bill Types 11X, 12X, 21X, 22X, 32X	Outpatient, Bill Types 13X, 23X, 33X 83X			
Field #	Field Description	Instructions and Comments	Required or Condi- tional*	Required or Conditional	Loop	Segment	Notes
		outpatient bills. 2. The accommodati on rate for inpatient bills. 3. Health Insurance Prospective Payment System (HIPPS) rate codes represent specific sets of patient characteristic s (or case-mix groups) on which payment determinatio ns are made under several prospective payment systems. Enter the applicable rate, HCPCS or HIPPS code and modifier based on the Bill Type of Inpatient or Outpatient. HCPCS are					

UB-0	4 Claim Form		Inpatient,	Outpatient,			
			Bill Types 11X, 12X, 21X, 22X,	Bill Types 13X, 23X,			
			32X	33X 83X			
Field #	Field Description	Instructions and Comments	Required or Condi- tional*	Required or Conditional *	Loop	Segment	Notes
		required for all Outpatient Claims. (Note: NDC numbers are required for all administered or supplied drugs.)					
45	Serv. Date	Report line item dates of service for each revenue code or HCPCS/HIPPS code. Multipleday service codes require an RR modifier.		R	2400	DTP03 where DTP01=47 2	Date of Service
46	Serv. Units	Report units of service. A quantitative measure of services rendered by revenue category to or for the patient to include items such as number of accommodation days, miles, pints of blood, renal dialysis treatments, etc. Note: For drugs,	R	R	2400	SV205	Service Units

UB-04	4 Claim Form						
			Inpatient, Bill Types 11X, 12X, 21X, 22X, 32X	Outpatient, Bill Types 13X, 23X, 33X 83X			
Field #	Field Description	Instructions and Comments	Required or Condi- tional*	Required or Conditional	Loop	Segment	Notes
		service units must be consistent with the NDC code and its unit of measure. NDC unit of measure must be a valid HIPAA UOM code or claim may be rejected.					
47	Total Charges	Total charges for the primary payer pertaining to the related revenue code for the current billing period as entered in the statement covers period. Total Charges includes both covered and non-covered charges. Report grand total of submitted charges. Enter a zero (\$0.00) or actual charged amount.	R	R	2300	SV203	Total Charges

LIR-O	4 Claim Form						
OB-O-	+ Clailli I OTTII		Inpatient, Bill Types 11X, 12X, 21X, 22X, 32X	Outpatient, Bill Types 13X, 23X, 33X 83X			
Field #	Field Description	Instructions and Comments	Required or Condi- tional*	Required or Conditional	Loop	Segment	Notes
48	Non-Covered Charges	To reflect the non-covered charges for the destination payer as it pertains to the related revenue code.	С	С	2400	SV207	Non-Covered Charges
49	Unlabeled Field	N/A	Not required	Not required	N/A	N/A	N/A
50	Payer	Enter the name for each Payer being invoiced. When the patient has other coverage, list the payers as indicated below. Line A refers to	R	R	2000 B 2010 BA	SBR NM103 where NM101=P R	Subscriber Information Payer Name
		the primary payer; B, secondary; and C, tertiary.			2320	SBR	Other Subscriber Information
					2330 B	NM103 where NM101=P R	Other Payer Name

UB-0	4 Claim Form						
			Inpatient, Bill Types 11X, 12X, 21X, 22X, 32X	Outpatient, Bill Types 13X, 23X, 33X 83X			
Field #	Field Description	Instructions and Comments	Required or Condi- tional*	Required or Conditional	Loop	Segment	Notes
51	Health Plan Identification Number	The number used by the health plan to identify itself. (Payer ID)	R	R	2330 B	NM109 where NM101=P R	Payer ID
52	Rel. Info	Release of Information Certification Indicator. This field is required on Paper and Electronic Invoices. Line A refers to the primary payer; B, secondary; and C, tertiary. It is expected that the provider have all necessary release information on file. It is expected that all released invoices contain "Y"	R	R	2300	CLM09	Release of Information code
53	Asg. Ben.	Valid entries are "Y" (yes) and "N" (no). The A, B, C indicators refer to the	R	R	2300	CLM08	Benefits Assignment Certification Indicator

UB-04	4 Claim Form						
			Inpatient, Bill Types 11X, 12X, 21X, 22X, 32X	Outpatient, Bill Types 13X, 23X, 33X 83X			
Field #	Field Description	Instructions and Comments	Required or Condi- tional*	Required or Conditional	Loop	Segment	Notes
		information in Field 50. Line A refers to the primary payer; Line B refers to the secondary; and Line C refers to the tertiary.					
54	Prior Payments	The A, B, C indicators refer to the information in Field 50. The A, B, C indicators refer to the information in Field 50. Line A refers to the primary payer; Line B refers to the secondary; and Line C refers to the tertiary.	С	С	2320	AMT02 where AMT01=D	Prior Payment Amounts
55	Est. Amount Due	Enter the estimated amount due (the difference between "Total Charges" and any deductions such as other coverage).	С	С	2300	AMT02 where AMT01 =EAF	Payment Estimated Amount Due

UB-04	4 Claim Form						
			Inpatient, Bill Types 11X, 12X, 21X, 22X, 32X	Outpatient, Bill Types 13X, 23X, 33X 83X			
Field #	Field Description	Instructions and Comments	Required or Condi- tional*	Required or Conditional	Loop	Segment	Notes
		The AMT field should be in the format XXXX-XX (up to two decimal places)					
56	National Provider Identifier – Billing Provider	The unique identification number assigned to the provider submitting the bill; NPI is the national provider identifier. Required if the health care provider is a Covered Entity as defined in HIPAA Regulations.	R	R	2010 AA	NM109 where NM101 = 85	NPI
57 A,B,C	Other (Billing) Provider Identifier	A unique identification number assigned to the provider submitting the bill by the health plan. Required for providers not submitting NPI in field 56. Use	С	С	2010 AA 2010 BB	REF02 where REF01 = EI REF02 where REF01 = G2 REF02 where	Only sent if needed to determine the Plan ID

IIR-0	4 Claim Form						
03-04	- Clailli FOITI		Inpatient, Bill Types 11X, 12X, 21X, 22X, 32X	Outpatient, Bill Types 13X, 23X, 33X 83X			
Field #	Field Description	Instructions and Comments	Required or Condi- tional*	Required or Conditional *	Loop	Segment	Notes
		this field to report other provider identifiers as assigned by the health plan listed in Field 50 A, B and C.				REF01 = 2U	
58	Insured's Name	Information refers to the payers listed in field 50. In most cases this will be the patient name. When other coverage is available, the insured is indicated here.	R	R	2010 BA 2330 A	NM103, NM104, NM105 where NM101 = IL NM103, NM104, NM105 where NM101 = IL	Use 2010BA is insured is subscriber Other Insured Name
59	P. Rel	Enter the patient's relationship to insured. For Medicaid programs the patient is the insured. Code 01: Patient is Insured Code 18: Self	R	R	2000 B	SBR02	Individual Relationship code

UB-04	4 Claim Form						
			Inpatient, Bill Types 11X, 12X, 21X, 22X, 32X	Outpatient, Bill Types 13X, 23X, 33X 83X			
Field #	Field Description	Instructions and Comments	Required or Condi- tional*	Required or Conditional	Loop	Segment	Notes
60	Insured's Unique Identifier	Enter the patient's Health Plan ID on the appropriate line, exactly as it appears on the patient's ID card on line B or C. Line A refers to the primary payer; B, secondary; and C, tertiary.	R	R	2010 BA	NM109 where NM101= IL REF02 where REF01 = SY	Insured's Unique ID
61	Group Name	Use this field only when a patient has other insurance and group coverage applies. Do not use this field for individual coverage. Line A refers to the primary payer; B, secondary; and C, tertiary.	С	С	2000 B	SBR04	Subscriber Group Name
62	Insurance Group No.	Use this field only when a patient has other insurance and group coverage	С	С	2000 B	SBR03	Subscriber Group or Policy Number

Field #	4 Claim Form Field Description	Instructions and Comments	Inpatient, Bill Types 11X, 12X, 21X, 22X, 32X Required or Conditional*	Outpatient, Bill Types 13X, 23X, 33X 83X Required or Conditional	Loop	Segment	Notes
		applies. Do not use this field for individual coverage. Line A refers to the primary payer; B, secondary; and C, tertiary.					
63	Treatment Authorization Codes	Enter the Health Plan referral or authorization number. Line A refers to the primary payer; B, secondary; and C, tertiary.	R	R	2300	REF02 where REF01 = G1	Prior Authorization Number
64	DCN	Document Control Number. The control number assigned to the original bill by the health plan or the health plan's fiscal agent as part of their internal control. Previously, field 64 contained the Employment Status Code. The ESC field has been eliminated.	С	С	2320	REF02 where REF01 = F8	Original Claim Number

UB-0	4 Claim Form						
			Inpatient, Bill Types 11X, 12X, 21X, 22X, 32X	Outpatient, Bill Types 13X, 23X, 33X 83X			
Field #	Field Description	Instructions and Comments	Required or Condi- tional*	Required or Conditional	Loop	Segment	Notes
		Note: Resubmitted claims must contain the original claim ID					
65	Employer Name	The name of the employer that provides health care coverage for the insured individual identified in field 58. Required when the employer of the insured is known to potentially be involved in paying this claim. Line A refers to the primary payer; B, secondary; and C, tertiary.	С	С	2320	SBR04	
66	Diagnosis and Procedure Code Qualifier (ICD Version Indicator)	The qualifier that denotes the version of International Classification of Diseases (ICD) reported.	Not Required	Not Required	2300	Determine d by the qualifier submitted on the claim.	Not Required
67	Prin. Diag. Cd. and Present on	The appropriate ICD codes	R	R	2300	HIXX-2	Principal Diagnosis

UB-04	4 Claim Form						
			Inpatient, Bill Types 11X, 12X, 21X, 22X, 32X	Outpatient, Bill Types 13X, 23X, 33X 83X			
Field #	Field Description	Instructions and Comments	Required or Condi- tional*	Required or Conditional	Loop	Segment	Notes
	Admission (POA) Indicator	corresponding to all conditions that coexist at the time of service, that develop subsequently, or that affect the treatment received and/or the length of stay. Exclude diagnoses that relate to an earlier episode which have no bearing on the current hospital service.				HIXX-9 Where HI01-1 = ABK	POA
67 A - Q	Other Diagnosis Codes	The appropriate ICD codes corresponding to all conditions that coexist at the time of service, that develop subsequently, or that affect the treatment received and/or the length of stay.		С	2300	HIXX-2 HIXX-9 Where HI01-1 = ABF	Other Diagnosis Information

UB-0	4 Claim Form						
			Inpatient, Bill Types 11X, 12X, 21X, 22X, 32X	Outpatient, Bill Types 13X, 23X, 33X 83X			
Field #	Field Description	Instructions and Comments	Required or Condi- tional*	Required or Conditional *	Loop	Segment	Notes
		Exclude diagnoses that relate to an earlier episode which have no bearing on the current hospital service.					
68	Unlabeled Field	N/A	N/A	N/A	N/A	N/A	Not mapped.
69	Admitting Diagnosis Code	The appropriate ICD code describing the patient's diagnosis at the time of admission as stated by the physician. Required for inpatient and outpatient.	R	R	2300	HI01-2 Where HI01-1= ABJ	Admitting diagnosis
70	Patient's Reason for Visit	The appropriate ICD code(s) describing the patient's reason for visit at the time of outpatient registration. Required for all outpatient visits. Up to three ICD codes may be entered	С	R	2300	Where HIXX- 1=APR Where XX = 01, 02, 03	Patient reason for visit

UB-0	4 Claim Form						
	Cidili		Inpatient, Bill Types 11X, 12X, 21X, 22X, 32X	Outpatient, Bill Types 13X, 23X, 33X 83X			
Field #	Field Description	Instructions and Comments	Required or Condi- tional*	Required or Conditional *	Loop	Segment	Notes
		in fields A, B and C.					
71	Prospective Payment System (PPS) Code	The PPS code assigned to the claim to identify the DRG based on the grouper software called for under contract with the primary payer. Required when the Health Plan/ Provider contract requires this information. Up to 4 digits.	С	С	2300	HI01-2 Where HI01-1 = DR	DIAGNOSIS Related Group (DRG) Information
72 a-c	External Cause of Injury (ECI) Code	The appropriate ICD code(s) pertaining to external cause of injuries, poisoning, or adverse effect. External Cause of Injury "E" diagnosis codes should not be billed as primary and/or admitting diagnosis.	С	С	2300	HIXX-2 Where HIXX-1 = ABN	External Cause of Injury

UB-04	4 Claim Form						
	Ciaiiii		Inpatient, Bill Types 11X, 12X, 21X, 22X, 32X	Outpatient, Bill Types 13X, 23X, 33X 83X			
Field #	Field Description	Instructions and Comments	Required or Condi- tional*	Required or Conditional	Loop	Segment	Notes
		Required if applicable.					
73	Unlabeled Field	N/A	N/A	N/A	N/A	N/A	Not mapped.
74	Principal Procedure code and Date	The appropriate ICD code that identifies the principal procedure performed at the claim level during the period covered by this bill and the corresponding date.	С	С	2300	HI01-2 HI01-4 Where HI01-1 = BBR	
		Inpatient facility - Surgical procedure code is required if the operating room was used. Outpatient facility or Ambulatory Surgical Center – CPT, HCPCS or ICD code is required when a surgical procedure is performed.	R	R			

UB-04	4 Claim Form						
			Inpatient, Bill Types 11X, 12X, 21X, 22X, 32X	Outpatient, Bill Types 13X, 23X, 33X 83X			
Field #	Field Description	Instructions and Comments	Required or Condi- tional*	Required or Conditional	Loop	Segment	Notes
74a-e	Other Procedure Codes and Dates	The appropriate ICD codes identifying all significant procedures other than the principal procedure and the dates (identified by code) on which the procedures were performed. Inpatient facility — Surgical procedure code is required when a surgical procedure is performed. Outpatient facility or Ambulatory Surgical Center — CPT, HCPCS or ICD code is required when a surgical procedure code is performed.	C	C	2300	HIXX-2 Where HI01-1 = BBQ	Other Procedure Information
75	Unlabeled Field	surgical procedure is performed.	N/A	N/A	N/A	N/A	Not mapped.

Field #	Field Description	Instructions and Comments	Inpatient, Bill Types 11X, 12X, 21X, 22X, 32X Required or Conditional*	Outpatient, Bill Types 13X, 23X, 33X 83X Required or Conditional	·	Segment	Notes
76	Attending Provider Name and Identifiers NPI#/Qualifier/Oth er ID#	Enter the NPI of the physician who has primary responsibility for the patient's medical care or treatment in the upper line, and their name in the lower line, last name first. If the attending physician has another unique ID#, enter the appropriate descriptive two-digit qualifier followed by the other ID#. Enter the last name and first name of the Attending Physician. Note: If a qualifier is entered, a secondary ID must be present, and if a secondary ID is present, then a qualifier must be present.	R	R	2310 A 2310 A 2301 A	NM109 where NM101 = 71 REF02 NM103 where NM101=71 PRV01 PRV03	REF01=G2/

I IR_O	4 Claim Form						
OB-04	4 Claim Form		Inpatient, Bill Types 11X, 12X, 21X, 22X, 32X	Outpatient, Bill Types 13X, 23X, 33X 83X			
Field #	Field Description	Instructions and Comments	Required or Condi- tional*	Required or Conditional	Loop	Segment	Notes
		Otherwise, the claim will reject. ZZ Attending Provider Taxonomy					Attending Provider Taxonomy
77	Operating Physician Name and Identifiers – NPI#/Qualifier/Oth er ID#	Enter the NPI of the physician who performed surgery on the patient in the upper line, and their name in the lower line, last name first. If the operating physician has another unique ID#, enter the appropriate descriptive two-digit qualifier followed by the other ID#. Enter the last name and first name of the Attending Physician. Required when a surgical procedure code is listed.		С	2310 B	NM103, NM104, NM107, NM109 where NM101 = 72 REF02 where REF01 = G2	
78 – 79	Other Provider (Individual) Names and Identifiers –	Enter the NPI# of any physician, other than the	R	R	2310 C	NM103, NM104, NM107,	

UB-04	4 Claim Form						
			Inpatient, Bill Types 11X, 12X, 21X, 22X, 32X	Outpatient, Bill Types 13X, 23X, 33X 83X			
Field #	Field Description	Instructions and Comments	Required or Condi- tional*	Required or Conditional	Loop	Segment	Notes
	NPI#/Qualifier/Oth er ID#	attending physician, who has responsibility for the patient's medical care or treatment in the upper line, and their name in the lower line, last name first. If the other physician has another unique ID#, enter the appropriate descriptive two- digit qualifier followed by the other ID#			2310 C	NM109 where NM101 = ZZ REF02whe re REF01 = G2	
80	Remarks Field	Area to capture additional information necessary to adjudicate the claim.	С	С	2300	NTE02 Where NTE01=AD D	Billing Note
		Claim Attachment Report Type codes in 837I defines the following qualifiers	R	R	2300	PWK01	Claim Attachment Report Type codes in 837I

LIR O	4 Claim Form						
OB-04	4 Clailli FOITII		Inpatient, Bill Types 11X, 12X, 21X, 22X, 32X	Outpatient, Bill Types 13X, 23X, 33X 83X			
Field #	Field Description	Instructions and Comments	Required or Condi- tional*	Required or Conditional	Loop	Segment	Notes
		03 - Itemized Bill M1 - Medical Records for Hospital- Acquired Condition (HAC) review 04 - Single Case Agreement (SCA)/ Letter of Agreement (LOA) 05 - Advanced Beneficiary Notice (ABN) CK - Consent Form 06 - Manufacturer Suggested Retail Price /Invoice 07 - Electric Breast Pump Request Form 08 - Child Medical Evaluation (CME) Checklist consent forms					
		EB - EOBs – for 275					

UB-04	4 Claim Form						
			Inpatient, Bill Types 11X, 12X, 21X, 22X, 32X	Outpatient, Bill Types 13X, 23X, 33X 83X			
Field #	Field Description	Instructions and Comments	Required or Condi- tional*	Required or Conditional	Loop	Segment	Notes
		attachments should only be used for non- covered or exhausted benefit letter CT - Certification of the Decision to Terminate Pregnancy AM - Ambulance Trip Notes/ Run Sheet					
81CC, a-d	Code-Code Field	To report additional codes related to Form Locator (overflow) or to report externally maintained codes approved by the NUBC for inclusion in the institutional data set. B3 Billing Provider Taxonomy	С	С	2000 A	PRV01 PRV03	Billing Provider Taxonomy

Special Instructions and Examples for CMS 1500, UB-04 and EDI Claim Submissions

I. Supplemental Information

A. CMS 1500 Paper Claims - Field 24:

All unspecified Procedure or HCPCS codes require a narrative description be reported in the shaded portion of field 24. The shaded area of lines 1 through 6 allow for the entry of 61 characters from the beginning of 24A to the end of 24G.

The following are types of supplemental information that can be entered in the shaded lines of Item Number 24 (or 2410/LIN and CTP segments when submitting via 837):

- Anesthesia duration in hours and/or minutes with start and end times
- Narrative description of unspecified codes
- National Drug Codes (NDC) for drugs
- Vendor Product Number Health Industry Business Communications Council (HIBCC)
- Product Number Health Care Uniform Code Council Global Trade Item Number (GTIN) formerly Universal Product Code (UPC) for products
- Contract rate

The following qualifiers are to be used when reporting these services.

Qualifiers	Service
7	Anesthesia information
ZZ	Narrative description of unspecified code (all miscellaneous fields require this section be reported)
N4	National Drug Codes
VP	Vendor Product Number Health Industry Business Communications Council (HIBCC)
OZ	Product Number Health Care Uniform Code Council – Global Trade Item Number (GTIN)
CTR	Contract rate

To enter supplemental information, begin at 24A by entering the qualifier and then the information. Do not enter a space between the qualifier and the number/code/information. Do not enter hyphens or spaces within the number/code.

More than one supplemental item can be reported in the shaded lines of Item Number 24. Enter the first qualifier and number/code/information at 24A. After the first item, enter three blank spaces and then the next qualifier and number/code/information.

B. EDI - Field 24D (Professional)

Details pertaining to Anesthesia Minutes and corrected claims may be sent in Notes (NTE).

- Details sent in NTE that will be included in claim processing:
 - Please include L1, L2, etc. to show line numbers related to the details. Please include these letters AFTER those specified below:
 - Anesthesia Minutes need to begin with the letters ANES followed by the specific times
 - Corrected claims need to begin with the letters RPC followed by the details of the original claim.
 - DME Claims requiring specific instructions should begin with DME followed by specific details

C. EDI - Field 33b (Professional)

Field 33b – Other ID# - Professional: 2310B loop, REF01=G2, REF02+ Plan's Provider Network Number. Less than 13 Digits Alphanumeric. Field is required.

Note: Do not send the provider on the 2400 loop. This loop is not used in determining the provider ID on the claims

D. EDI - Field 45 and 51 (Institutional)

Field 45 – Service Date must not be earlier than the claim statement date.

Service Line Loop 2400, DTP*472

Claim statement date Loop 2300, DTP*434

Field 51 – **Health Plan ID** – the Payer ID number used by the health plan to identify itself. Note:

AmeriHealth Caritas Next and First Choice Next Plan Payer IDs										
Plan	AmeriHealth	AmeriHealth	AmeriHealth	First Choice Next						
	Caritas Next	Caritas Next	Caritas Next	(South Carolina)						
	(Delaware)	(Florida)	(North Carolina)							
Payer ID	47073	45408	83148	57103						

E. EDI - Reporting DME

DME Claims requiring specific instructions should begin with DME followed by specific details. Example: NTE*ADD*DME AEROSOL MASK, USED W/DME NEBULIZER


F. Reporting NDC on CMS-1500 and UB-04 and EDI

1. NDC on CMS 1500

- NDC must be entered in the shaded sections of item 24A through 24G.
- Do not submit any other information on the line with the NDC; drug name and drug strength should not be included on the line with the NDC.
- To enter NDC information, begin at 24A by entering the qualifier N4 and then the 11 digit NDC information.
 - o Do not enter a space between the qualifier and the 11 digit NDC number.
 - o Enter the 11 digit NDC number in the 5-4-2 format (no hyphens).

- Do not use 9999999999 for a compound medication, bill each drug as a separate line item with its appropriate NDC
- Enter the NDC quantity unit qualifier
 - o F2 International Unit
 - o GR Gram
 - o ML Milliliter
 - o UN Unit
- Enter the NDC quantity
 - Do not use a space between the NDC quantity unit qualifier and the NDC quantity
 - o Note: The NDC quantity is frequently different than the HCPC code quantity

Example of entering the identifier N4 and the NDC number on the CMS 1500 claim form:



2. NDC on UB-04

- NDC must be entered in Form Locator 43 in the Revenue Description Field.
- Do not submit any other information on the line with the NDC; drug name and drug strength should not be included on the line with the NDC.
- Report the N4 qualifier in the first two (2) positions, left-justified.
 - Do not enter spaces
 - o Enter the 11 character NDC number in the 5-4-2 format (no hyphens).
- Immediately following the last digit of the NDC (no delimiter), enter the Unit of Measurement Qualifier.
 - o F2 International Unit
 - o GR Gram
 - o ML Milliliter
 - o UN Unit
 - o ME Milligram
- Immediately following the Unit of Measure Qualifier, enter the unit quantity with a floating decimal for fractional units limited to 3 digits (to the right of the decimal).
 - o Any unused spaces for the quantity are left blank.

Note that the decision to make all data elements left-justified was made to accommodate the largest quantity possible. The description field on the UB-04 is 24 characters in length. An example of the methodology is illustrated below.

N	4	1	2	3	4	5	6	7	8	9	0	1	U	N	1	2	4	5	5	6	7	
																						1 1

3. NDC via EDI

The NDC is used to report prescribed drugs and biologics as required by government regulation.

EDI claims with NDC info must be reported in the LIN segment of Loop ID-2410. This segment is used to specify billing/reporting for drugs provided that may be part of the service(s) described in SV1. Please consult your EDI vendor if not submitting in X12 format for details on where to submit the NDC number to meet this specification.

When LIN02 equals N4, LIN03 contains the NDC number. This number should be 11 digits sent in the 5-4-2 format with no hyphens. Submit one occurrence of the LIN segment per claim line. Claims requiring multiple NDCs sent at claim line level should be submitted using CMS-1500 or UB-04 paper claim.

When submitting NDC in the LIN segment, the CTP segment is required. This segment is to be submitted with the Unit of Measure and the Quantity.

When submitting this segment, CTP03, Pricing; CTP04, Quantity; and CTP05, Unit of Measure are required.

II. Provider Preventable Conditions Payment Policy and Instructions for Submission of POA Indicators for Primary and Secondary Diagnoses

The Plan payment policy with respect to Provider Preventable Conditions (PPC) complies with the Patient Protection and Affordable Care Act of 2010 (ACA). The ACA defines PPCs to include two distinct categories: Health Care Acquired Conditions; and Other Provider-Preventable Conditions. It is the Plan's policy to deny payment for PPCs.

Health Care Acquired Conditions (HCAC) apply to AmeriHealth Caritas Next and First Choice Next'sinpatient hospital settings. An HCAC is defined as "condition occurring in any inpatient hospital setting, identified currently or in the future, as a hospital-acquired condition by the Secretary of Health and Human Services under Section 1886(d)(4)(D) of the Social Security Act. HCACs presently include the full list of Medicare's ACAhospital acquired conditions, except for DVT/PE following total knee or hip replacement in pediatric and obstetric patients.

Other Provider-Preventable Conditions (OPPC) are more broadly defined to include inpatient and outpatient settings. An OPPC is a condition occurring in any health care setting and includes, at a minimum, three existing Medicare National Coverage Determinations for OPPCs (surgery on the wrong patient, surgery on the wrong site, or wrong surgery on the patient).

The Plans refer to HCACs and OPPCs collectively as PPCs or "never events." AmeriHealth Caritas Next and First Choice Next will not reimburse providers for never events.

Submitting Claims Involving a PPC

In addition to broadening the definition of PPCs, the ACA requires payers to make *pre-payment* claim adjustments. That is, a PPC must be reported by the Provider at the time a claim is submitted.

There are some circumstances under which a PPC adjustment will not be taken, or will be lessened. For example:

- No payment reduction will be imposed if the condition defined as a PPC for a particular patient existed prior to the initiation of treatment for that patient by the Provider. Please refer to the Reporting POA sections that follow for details.
- Reductions in Provider payment may be limited to the extent that the identified PPC would
 otherwise result in an increase in payment; and the Plan can reasonably isolate for
 nonpayment the portion of the payment directly related to treatment for, and related to the
 PPC.

Practitioner/Dental Providers

• If a PPC occurs, Providers must report the condition through the claims submission process. Note that this is required even if the Provider does not intend to submit a claim for reimbursement for the services. The requirement applies to Providers submitting claims on the CMS-1500 or 837-P forms, as well as and dental Providers billing via ADA claim form or 837D formats.

For professional service claims, please use the following claim type and format:

Claim Type:

- Report a PPC by billing the procedure of the service performed with the applicable modifier: PA (surgery, wrong body part); PB (Surgery, wrong patient) or PC (wrong site surgery) in 24D of the CMS 1500 claim form.
- Dental Providers must report a PPC on the paper ADA claim form using modifier PA, PB or PC on the claim line, or report modifiers PA, PB or PC in the remarks section or claim note of a dental claim form.

Claim Format:

• Report the external cause of injury codes, such as Y65.51, Y65.52 or Y65.53 in field 21 [and/or] field 24E of the CMS 1500 claim form.

Inpatient/Outpatient Facilities

• Facility Providers must report a PPC via the claim submission process. Note that this reporting is required even if the Provider does not intend to submit a claim for reimbursement of the services. This requirement applies to Providers who bill inpatient or outpatient services via UB-04 or 837I formats.

For Inpatient Facilities

When a PPC is not present on admission (POA) but is reported as a diagnosis associated with the hospitalization, the payment to the hospital will be reduced to reflect that the condition was hospital-acquired. When submitting a claim which includes treatment as a result of a PPC, facility providers are to include the appropriate ICD-10 diagnosis codes, including applicable

external cause of injury on the claim in field 67 A – Q. Examples of ICD-10 and external cause of injury include:

- Wrong surgery on correct patient Y65.51;
- Surgery on the wrong patient, Y65.52;
- Surgery on wrong site Y65.53
- If, during an acute care hospitalization, a PPC causes the death of a patient, the claim should reflect the Patient Status Code 20 "Expired".

For per-diem or percent of charge based hospital contracts, claims including a PPC must be submitted via paper claim with the patient's medical record. These claims will be reviewed against the medical record and payment adjusted accordingly. Claims with PPC will be denied if the medical record is not submitted concurrently with the claim. All information, including the patient's medical record and paper claim should be sent to:

Claim Review Mailing Instructions											
Plan	AmeriHealth	AmeriHealth	AmeriHealth	First Choice Next							
	Caritas Next	Caritas Next	Caritas Next	(South Carolina)							
	(Delaware)	(Florida)	(North Carolina)								
Provider	PO BOX 7425	PO BOX 7344	PO Box 7412	PO BOX 7186							
Claims	London, KY 40742-	London, KY	London, KY,	London, KY 40742-							
Submission	7425	40742-7344	40742-7412	7186							

For DRG-based hospital contracts, claims with a PPC will be adjudicated systematically, and payment will be adjusted based on exclusion of the PPC DRG. Facilities need not submit copies of medical records for PPCs associated with this payment type.

For Outpatient Providers

Outpatient facility providers submitting a claim that includes treatment required because of a PPC must include the appropriate ICD-10 diagnosis codes, including applicable external cause of injury on the claim in field 67~A-Q. Examples of ICD-10 and external cause of injury codes include:

- Wrong surgery on correct patient Y65.51;
- Surgery on the wrong patient, Y65.52; and
- Surgery on wrong site Y65.53.

UB-04 or 837I

- Valid POA indicators are as follows, blanks are not acceptable:
- o "Y" = Yes = present at the time of inpatient admission
- o "N" = No = not present at the time of inpatient admission
- o "U" = Unknown = documentation is insufficient to determine if condition was present at time of inpatient admission
- o "W" = Clinically Undetermined = provider is unable to clinically determine whether condition was present at time of inpatient admission or not

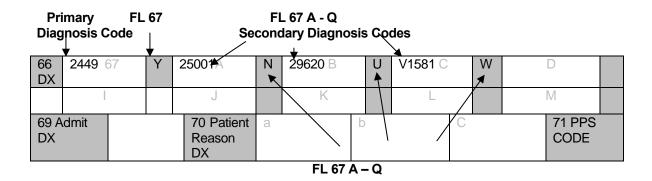
- o 1 = Exempt from POA reporting for paper claims
- o Blank = Exempt from POA reporting for electronic claims

A. Reporting POA on the UB-04 Claim Form

Fields 67 A - 0:

• Valid primary and secondary diagnosis codes (up to 5 digits), are to be placed in the unshaded portion of 67 A – Q, followed by the applicable POA indicator (1 character) in the shaded portion of 67 A – Q.

Sample UB-04 populated with primary and secondary diagnosis codes, and POA indicators:



B. Reporting POA in Electronic 837I Format

Provider is to submit their POA data via the NTE segment on all 837I claims.

- Although this segment can repeat, the Plans require that the provider submit POA data on a single NTE Segment. No additional NTE segments with the letters POA will be validated.
- NTE01 must contain POA as the first three characters or the POA data will not be picked up. NTE*POA~
- NTE segment must only contain details pertaining to the Principal and Other Diagnosis found in the HI segment with qualifiers BK for Principal and BF for Other Diagnosis prior to the ending Z (or X).
- The POA indicator for the BN External Cause of Injury on the NTE segment with POA is entered following the ending Z (or X).
- No POA Indicator is to be sent for the BJ/ZZ Admitting Diagnosis Data. 1, Y, N, U, W are valid, with ending characters of X or Z and E Code indicator.

Example:

1st claim:

1 Principal and 2 Other Diagnosis NTE*ADD*POAYNUZ~

2nd Claim:

1 Principal and 3 Other Diagnosis and an ECode

NTE*ADD*POAYYNIZY~

Common Causes of Claim Processing Delays, Rejections or Denials

Authorization Invalid or Missing - A valid authorization number must be included on the claim form for all services requiring prior authorization.

Attending Physician ID Missing or Invalid – Inpatient claims must include the name of the physician who has primary responsibility for the patient's medical care or treatment, and the medical license number on the appropriate lines in field number 82 (Attending Physician ID) of the UB-04 (CMS 1450) claim form. A valid medical license number is formatted as 2 alpha, 6 numeric, and 1 alpha character (AANNNNNA) **OR** 2 alpha and 6 numeric characters (AANNNNNN).

Billed Charges Missing or Incomplete – A billed charge amount must be included for each service/procedure/supply on the claim form.

Diagnosis Code Missing Required Digits – Precise coding sequences must be used in order to accurately complete processing. Review the ICD-10-CM or ICD-10 manual for the appropriate categories, subcategories, and extensions. After October 1, 2015, three-digit category codes are required at a minimum. Refer to the coding manuals to determine when additional alpha or numeric digits are required. Use "X" as a place holder where fewer than seven digits are required. Submit the correct ICD qualifier to match the ICD code being submitted.

Diagnosis, Procedure or Modifier Codes Invalid or Missing Coding from the most current coding manuals (ICD-10-CM, CPT or HCPCS) is required in order to accurately complete processing. All applicable diagnosis, procedure and modifier fields must be completed.

DRG Codes Missing or Invalid – Hospitals contracted for payment based on DRG codes must include this information on the claim form.

EOBs (Explanation of Benefits) from Primary Insurers Missing or Incomplete – A copy of the EOB from all third party insurers must be submitted with the original claim form. Include pages with run dates, coding explanations and messages. Payment from the previous payer may be submitted on the 837I or 837P. Besides the information supplied in this document, the line item details may be sent in the SVD segment. Include the adjudication date at the other payer in the DTP, qualifier 573. COB pertains to the other payer found in 2330B. For COB, the plan is considered the payer of last resort.

External Cause of Injury Codes – External Cause of Injury "E" diagnosis codes should not be billed as primary and/or admitting diagnosis. Include applicable POA Indicators with ECI codes.

Future Claim Dates – Claims submitted for Medical Supplies or Services with future claim dates will be denied, for example, a claim submitted on October 1 for bandages that are delivered for October 1 through October 31 will deny for all days except October 1.

Handwritten Claims – Handwritten claims are not accepted. Handwritten information often causes delays in processing or inaccurate payments due to reduced clarity.

Highlighted Claim Fields (See Illegible Claim Information)

Illegible Claim Information – Information on the claim form must be legible in order to avoid delays or inaccuracies in processing. Review billing processes to ensure that forms are typed in

black ink, that no fields are highlighted (this causes information to darken when scanned or filmed), and that spacing and alignment are appropriate.

Incomplete Forms – All required information must be included on the claim forms in order to ensure prompt and accurate processing.

Member Name Missing – The name of the member must be present on the claim form and must match the information on file with the Plan.

Member Plan Identification Number Missing or Invalid – The Plan's assigned identification number must be included on the claim form or electronic claim submitted for payment.

Member Date of Birth does not match Member ID Submitted – a newborn claim submitted with the mother's ID number will be pended for manual processing causing delay in prompt payment.

Newborn Claim Information Missing or Invalid – Always include the first and last name of the mother and baby on the claim form. If the baby has not been named, insert "Baby Girl" or "Baby Boy" in front of the mother's last name as the baby's first name. Verify that the appropriate last name is recorded for the mother and baby.

Payer or Other Insurer Information Missing or Incomplete – Include the name, address and policy number for all insurers covering the Plan member.

Place of Service Code Missing or Invalid – A valid and appropriate two digit numeric code must be included on the claim form. Refer to CMS 1500 coding manuals for a complete list of place of service codes.

Provider Name Missing – The name of the provider of service must be present on the claim form and must match the service provider name and TIN on file with the Plan.

Provider NPI Number Missing or Invalid – The individual NPI and group NPI numbers for the service provider must be included on the claim form.

Revenue Codes Missing or Invalid – Facility claims must include a valid four-digit numeric revenue code. Refer to UB-04 coding manuals for a complete list of revenue codes.

Spanning Dates of Service Do Not Match the Listed Days/Units – Span-dating is only allowed for identical services provided on consecutive dates of service. Always enter the corresponding number of consecutive days in the days/unit field.

Signature Missing – The signature of the practitioner or provider of service must be present on the claim form and must match the service provider name, NPI and TIN on file with the Plan.

Tax Identification Number (TIN) Missing or Invalid - The Tax ID number <u>must be present and must match the service provider name and payment entity</u> (vendor) on file with the Plan.

Taxonomy –The provider's taxonomy number is required wherever requested in claim submissions.

- CMS-1500 field 19 (Rendering Taxonomy) and 33b (Billing Taxonomy).
- UB-04 field 76 (Attending Taxonomy) and 81 (Billing Taxonomy).

Third Party Liability (TPL) Information Missing or Incomplete – Any information indicating a work related illness/injury, no fault, or other liability condition must be included on the claim form. Additionally, a copy of the primary insurer's explanation of benefits (EOB) or applicable documentation must be forwarded along with the claim form.

Reminder: When billing Electronic Data Interchange (EDI) 837 coordination of benefit services to the Plan as a secondary payer for a member that has traditional Medicare or a Medicare Advantage plan, indicate the appropriate primary insurer. Claims submitted indicating the primary payer is a commercial carrier rather than Medicare may be delayed or processed incorrectly.

Correct EDI submission:

The claims filing indicator (located in Loop 2320, segment SBR09) identifies whether the primary payer is Medicare or another commercial payer. When the member has a Medicare Advantage plan, the claim should be billed to the secondary payer with a Medicare Part A or B indicator, not as commercial insurance. Please ensure you are using the appropriate indicator on EDI claims as follows:

- MA -the primary payer is Medicare Part A (use for both traditional Medicare and Medicare Advantage)
- MB -the primary payer is Medicare Part B (use for both traditional Medicare and Medicare Advantage)
- Cl -the primary payer is commercial insurance (non-Medicare)

Type of Bill – A code indicating the specific type of bill (e.g., hospital inpatient, outpatient, replacements, voids, etc.). The first digit is a leading zero. Do not include the leading zero on electronic claims. Adjusted claims may be sent via paper or EDI.



IMPORTANT BILLING REMINDERS:

- Include all primary and secondary diagnosis codes on the claim. All primary and secondary diagnosis codes must have a corresponding POA indicator.
- Missing or invalid data elements or incomplete claim forms will cause claim processing delays, inaccurate payments, rejections or denials.
- Regardless of whether reimbursement is expected, the billed amount of the service must be documented on the claim. Missing charges will result in rejections or denials.
- All billed codes must be complete and valid for the time period in which the service is rendered. Incomplete, discontinued, or invalid codes will result in claim rejections or denials.
- State level HCPCS coding takes precedence over national level codes unless otherwise specified in individual provider contracts.
- Append the appropriate modifiers to the HCPCS/CPT code when performing a service or separate, distinct or independent procedure on the same day that a procedure or other service is performed; refer to modifier 25 or 59 guide on the claims section of the provider website for details.
- The services billed on the claim form should exactly match the services and charges detailed on the accompanying EOB. If the EOB charges appear different due to global coding requirements of the primary insurer, submit claim with the appropriate coding which matches the total charges on the EOB.
- Submitting the original copy of the claim form will assist in assuring claim information is legible.
- Reimbursement for all rendering network providers subject to the ordering/referring/prescribing (ORP) requirement for an approved authorization is determined by satisfying the mandatory requirement to have a valid Member ID. Any claim submitted by rendering network providers that are subject to the ORP requirement will be denied when billed with the NPI of an ORP provider that is not enrolled in the Plan.
- The *individual provider name* and NPI number as opposed to the group NPI number must be indicated on the claim form.
- Do not highlight any information on the claim form or accompanying documentation. Highlighted information will become illegible when scanned or filmed.
- Do not attach notes to the face of the claim. This will obscure information on the claim form or may become separated from the claim prior to scanning.
- Although the newborn claim is submitted under the mother's ID, the claim must be processed under the baby's ID. The claim will not be paid until the state confirms eligibility and enrollment in the plan.
- The claim for baby *must* include the *baby's date of birth* as opposed to the mother's date of birth. Claim must also include *baby's birth weight (value code 54)*.
- On claims for twins or other multiple births, indicate the birth order in the patient name field, e.g., Baby Girl Smith *A*, Baby Girl Smith *B*, etc.
- Date of service and billed charges should exactly match the services and charges detailed on the accompanying EOB. If the EOB charges appear different due to global coding

- requirements of the primary insurer, submit claim with the appropriate coding which matches the total charges on the EOB.
- The *individual service provider name and NPI number* must be indicated on all claims, including claims from outpatient clinics. Using only the group NPI or billing entity name and number will result in rejections, denials, or inaccurate payments.
- When the provider or facility has more than one NPI number, use the NPI number that matches the services submitted on the claim form. Imprecise use of NPI number's results in inaccurate payments or denials.
- When submitting electronically, the provider NPI number must be entered at the claim level as opposed to the claim line level. Failure to enter the provider NPI number at the claim level will result in rejection. Please review the rejection report from the EDI software vendor each day.
- Claims without the provider signature will be rejected. The provider is responsible for resubmitting these claims within 180 calendar days from the date of service.
- Claims without a tax identification number (TIN) will be rejected. The provider is responsible for re-submitting these claims within 180 calendar days from the date of service.
- Any changes in a participating provider's name, address, NPI number, or tax identification number(s) must be reported to the Plan immediately. Contact your Provider Account Executive to assist in updating the Plan's records.

Electronic Data Interchange (EDI) for Medical and Hospital Claims

Electronic Data Interchange (EDI) allows faster, more efficient and cost-effective claim submission for providers. EDI, performed in accordance with nationally recognized standards, supports the health care industry's efforts to reduce administrative costs.

The benefits of billing electronically include:

- Reduction of overhead and administrative costs. EDI eliminates the need for paper claim submission. It has also been proven to reduce claim re-work (adjustments).
- Receipt of clearinghouse reports makes it easier to track the status of claims.
- Faster transaction time for claims submitted electronically. An EDI claim averages about 24 to 48 hours from the time it is sent to the time it is received. This enables providers to easily track their claims.
- Validation of data elements on the claim form. By the time a claim is successfully received electronically, information needed for processing is present. This reduces the chance of data entry errors that occur when completing paper claim forms.
- Quicker claim completion. Claims that do not need additional investigation are generally processed quicker. Reports have shown that a large percentage of EDI claims are processed within 10 to 15 days of their receipt.

All the same requirements for paper claim filing apply to electronic claim filing.

Please allow for normal processing time before resubmitting the claim either through EDI or paper claim. This will reduce the possibility of your claim being rejected as a duplicate claim.

In order to verify satisfactory receipt and acceptance of submitted records, please review both the Change Healthcare Acceptance report, and the R059 Plan Claim Status Report.

Refer to the Claim Filing section of this document for general claim submission guidelines.

Electronic Claims Submission (EDI) Electronic Claims

The Plan participates with Change Healthcare (CHC). If you have the capability to send EDI claims to CHC, whether through direct submission or through another clearinghouse/vendor, you may submit claims electronically to the Plan.

Electronic claim submissions to the Plan should follow the same process as other electronic commercial submissions.

To initiate electronic claims:

- Contact your practice management software vendor or EDI software vendor.
- Inform your vendor of the Plan's EDI Payer ID#:

AmeriHealth Caritas Next and First Choice Next Plan Payer IDs					
Plan	AmeriHealth	AmeriHealth	AmeriHealth	First Choice Next	
	Caritas Next	Caritas Next	Caritas Next	(South Carolina)	
	(Delaware)	(Florida)	(North Carolina)		
Payer ID	47073	45408	83148	57103	

•

•

• If you do not have another clearinghouse/vendor, you can submit your claims electronically through Change Healthcare's ConnectCenter. Go to ConnectCenter. Go to ConnectCenter. Go to ConnectCenter. Sign Up to create your new account. Use vendor code: 214629. If you need assistance, Change Healthcare customer support is available through online chat or by calling 1-800-527-8133, option 2.

Submitting Electronic Claim through Change Healthcare

AmeriHealth Caritas Next works with Change Healthcare to process your claim efficiently so that you can get paid faster. We strongly recommend that you submit your claims electronically. As long as you have the capability to send EDI claims to Change Healthcare through ConnectCenter or via another clearinghouse/vendor, you may submit claims electronically.

• Electronic claims will need to be submitted to Change Healthcare using 4-digit ConnectCenter payer identifiers (CPIDs). The CPIDs for AmeriHealth Caritas Next and First Choice Next are:

Change Healthcare ConnectCenter								
Plan	Ameri	Health	Ameril	lealth	AmeriH	ealth	First Cho	ice Next
	Carita	s Next	Caritas	Next	Caritas	Next	(South C	arolina)
	(Dela	ware)	(Flor	ida)	(North Ca	rolina)		
Payer ID	470	073	454	80	8314	1 8	571	.03
Change	Prof.	Inst.	Prof.	Inst.	Prof.	Inst.	Prof.	Inst.
Healthcare	9426	7043	9427	7044	9192	6038	9425	7042
CPID								

- For User guides and tutorials on how to navigate ConnectCenter, go to <u>www.amerihealthcaritasnext.com</u> and select your state.
- ConnectCenter will automatically edit and validate claims for HIPAA compliance and will forward them directly to AmeriHealth Caritas Next.

The Plan does not require Change Healthcare payer enrollment to submit EDI claims to the Plan.

Any additional questions may be directed to the the Plan's EDI Technical Assistant line by calling and selecting the appropriate number belows

	EDI Technical Assistance					
Plan	AmeriHealth	AmeriHealth	AmeriHealth	First Choice Next		
	Caritas Next	Caritas Next	Caritas Next	(South Carolina)		
	(Delaware)	(Florida)	(North Carolina)			
Phone	1-833-301-3377	1-833-983-3577	1-855-266-0219	1-833-986-7277		

Hardware/Software Requirements

There are many different products that can be used to bill electronically. As long as you have the capability to send EDI claims to Change Healthcare, whether through direct submission or through another clearinghouse/vendor, you can submit claims electronically.

When ready to proceed:

- Read over the instructions within this booklet carefully, with special attention to the information on exclusions, limitations, and especially, the rejection notification reports.
- Contact your EDI software vendor and/or Change Healthcare to inform them you wish to initiate electronic submissions to the Plan.
- Be prepared to inform the vendor of the Plan's electronic payer identification number.

Contact EDI Technical Assistance at:

EDI Technical Assistance						
Plan	AmeriHealth	AmeriHealth	AmeriHealth	First Choice		
	Caritas Next	Caritas Next	Caritas Next	Next		
	(Delaware)	(Florida)	(North	(South		
			Carolina)	Carolina)		
Edi Technical	1-833-301-3377	1-833-983-	1-855-266-0219	1-833-986-7277		
Assistance		3577				

Please note, providers using Change Healthcare or other clearinghouses and vendors are responsible for arranging to have rejection reports forwarded to the appropriate billing or open receivable departments.

Important: the Payer ID for the Plans are:

AmeriHealth Caritas Next and First Choice Next Plan Payer IDs				
Plan	AmeriHealth	AmeriHealth	AmeriHealth	First Choice Next
	Caritas Next	Caritas Next	Caritas Next	(South Carolina)
	(Delaware)	(Florida)	(North Carolina)	
Payer ID	47073	45408	83148	57103

Plan payer specific edits are described in Exhibit 99 at Change Healthcare.

Specific Data Record Requirements

Claims transmitted electronically must contain all the same data elements identified within the Claim Filing section of this booklet. Change Healthcare or any other EDI clearinghouse or vendor may require additional data record requirements.

Electronic Claim Flow Description

In order to send claims electronically to the Plan, all EDI claims must first be forwarded to Change Healthcare. This can be completed via a direct submission or through another EDI clearinghouse or vendor.

Once Change Healthcare receives the transmitted claims, the claim is validated for HIPAA compliance and the Plan's Payer Edits as described in Exhibit 99 at Change Healthcare. Claims not meeting the requirements are immediately rejected and sent back to the sender via a Change Healthcare error report. The name of this report can vary based upon the provider's contract with their intermediate EDI vendor or Change Healthcare.

Accepted claims are passed to the Plan, and Change Healthcare returns an acceptance report to the sender immediately.

Claims forwarded to the Plan by Change Healthcare are immediately validated against provider and member eligibility records. Claims that do not meet this requirement are rejected and sent back to Change Healthcare, which also forwards this rejection to its trading partner – the intermediate EDI vendor or provider. Claims passing eligibility requirements are then passed to the claim processing queues. Claims are not considered as received under timely filing guidelines if rejected for missing or invalid provider or member data.

Providers are responsible for verification of EDI claims receipts. Acknowledgements for accepted or rejected claims received from Change Healthcare or other contracted EDI software vendors, must be reviewed and validated against transmittal records daily.

Since Change Healthcare returns acceptance reports directly to the sender, submitted claims not accepted by Change Healthcare are not transmitted to the Plan.

• If you would like assistance in resolving submission issues reflected on either the Acceptance or R059 Plan Claim Status reports, contact the Change Healthcare Provider Support Line at **1-877-363-3666**. If you need assistance in resolving submission issues identified on the R059 Plan Claim Status report, contact the EDI Technical Assistance:

EDI Technical Assistance					
Plan	AmeriHealth	AmeriHealth	AmeriHealth	First Choice Next	
	Caritas Next	Caritas Next	Caritas Next	(South Carolina)	
	(Delaware)	(Florida)	(North Carolina)		
EDI	1-833-301-3377	1-833-983-3577	1-855-266-0219	1-833-986-7277	
Technical					
Assistance					

Rejected electronic claims may be resubmitted electronically once the error has been corrected.

Change Healthcare will produce an Acceptance report * and a R059 Plan Claim Status Report** for *its* trading partner whether that is the EDI vendor or provider. Providers using Change Healthcare or other clearinghouses and vendors are responsible for arranging to have these reports forwarded to the appropriate billing or open receivable departments.

- * An Acceptance report verifies acceptance of each claim at Change Healthcare.
- ** A R059 Plan Claim Status Report is a list of claims that passed Change Healthcare's validation edits. However, when the claims were submitted to the Plan, they encountered provider or member eligibility edits.

About Timely Filing

Claims are not considered as received under timely filing guidelines if rejected for missing or invalid provider or member data.

Your claims must be received by the EDI vendor by 9 p.m. in order to be transmitted to the Plan the next business day.

Claims submitted can only be verified using the Accept and/or Reject Reports. Contact your EDI software vendor or Change Healthcare to verify you receive the reports necessary to obtain this information.

When you receive the Rejection report from Change Healthcare or your EDI vendor, the plan does not receive a record of the rejected claim.

Invalid Electronic Claim Record Rejections/Denials

All claim records sent to the Plan must first pass Change Healthcare HIPAA edits and Plan specific edits prior to acceptance. Claim records that do not pass these edits are invalid and will be rejected without being recognized as received at the Plan. In these cases, the claim must be corrected and re-submitted within the required filing deadline of 365 calendar days from the date of service. It is important that you review the Acceptance or R059 Plan Claim Status reports received from Change Healthcare or your EDI software vendor in order to identify and re-submit these claims accurately.

Plan Specific Electronic Edit Requirements

The Plan currently has two specific edits for professional and institutional claims sent electronically:

• 837P -005010X222A1- Provider ID Payer Edit states the ID must be less than 13 alphanumeric digits.

• 837I – 005010X223A2 – Provider ID Payer Edit states the ID must be less than 13 alphanumeric digits.

Please note, provider NPI number validation is not performed at Change Healthcare. Change Healthcare will reject claims for provider NPI only if the provider number fields are empty.

The Plan's Provider ID is recommended as follows:

- 837P Loop 2310B, REF*G2[PIN]
- 837I Loop 2310A, REF*G2 [PIN]

Exclusions

Certain claims are excluded from electronic billing. These exclusions fall into two groups and apply to inpatient and outpatient claim types.

Excluded Claim Categories. At this time, these claim records must be submitted on paper.

Claim records for medical, administrative or claim appeals.

Excluded Provider Categories. Claims issued on behalf of the following providers must be submitted on paper.

Providers not transmitting through Change Healthcare or providers sending to Vendors that are not transmitting (through Change Healthcare) NCPDP Claims.

Requests for adjustments may be submitted three ways:

- 1. You may open a claims investigation via NaviNet with the claims adjustment inquiry function.
- **2.** Requests for adjustments may be submitted by telephone to Provider Claim Services

Provider Claims Services					
Plan	AmeriHealth	AmeriHealth	AmeriHealth	First Choice Next	
	Caritas Next	Caritas Next	Caritas Next	(South Carolina)	
	(Delaware)	(Florida)	(North Carolina)		
Phone	1-833-301-3377	1-833-983-3577	1-855-266-0219	1-833-986-7277	

3. If you prefer to write, please be sure to stamp each claim submitted "corrected" or "resubmission" and address the letter to:

Claims Mailing Instructions					
Plan	AmeriHealth	AmeriHealth	AmeriHealth	First Choice Next	
	Caritas Next	Caritas Next	Caritas Next	(South Carolina)	
	(Delaware)	(Florida)	(North Carolina)		

Provider Claims Submission PO BOX 7425 London, KY 40742-7425 PO BOX 7344 London, KY 40742-7344 PO Box 7412 London, KY, 40742-7412 PO BOX 7186 London, KY 40742-7186

Common Rejections

Invalid Electronic Claim Records - Common Rejections from Change Healthcare

Claims with missing or invalid batch level records

Claim records with missing or invalid required fields

Claim records with invalid (unlisted, discontinued, etc.) codes (CPT-4, HCPCS, ICD-10, etc.)

Claims without provider numbers

Claims without member numbers

Claims in which the date of birth submitted does not match the member ID.

Invalid Electronic Claim Records - Common Rejections from the Plan (EDI Edits within the Claim System)

Claims received with invalid provider numbers

Claims received with invalid member numbers

Claims received with invalid member date of birth

Claims without Billing Taxonomy IDs, Attending Taxonomy IDs, Rendering Taxonomy IDs

Best Practices for Submitting Corrected Claims

The corrected claims process begins when you receive an explanation of payment (EOP) from the Plan detailing the claims processing results.

A corrected claim should only be submitted for a claim that has already paid and you need to correct information on the original submission.

Electronic data interchange (EDI) is the preferred method for submitting corrected claims due to its speed, versatility and accuracy. For convenience, the instructions for submitting paper claims are also included at the end of this section.

How do I know when to file a new claim vs. a corrected claim?

File a New Claim when...

- The claim was never previously billed.
- No payment was received if the entire claim allows zero dollars, make the appropriate changes and resubmit as a new claim. Do not submit as a corrected claim.
- Receive a rejection letter to a paper claim indicating invalid or required missing data elements, such as the provider tax identification number or member ID number.
- Received a rejection notice at your electronic claim clearinghouse (277CA) indicating invalid or missing a required data element.
- The original claim denied for primary carrier EOB and now you have the primary carrier EOB.
- The claim denied for eligibility and now the eligibility has been updated and the member has active coverage.

File a Corrected Claim when...

- You received a full or partial payment on a claim but you identified that information must be corrected (some examples: billed wrong # of units, missing claim line, updates to charge amounts, adding a modifier).
- You submitted a claim for the wrong member. Submit a frequency code 8 and request a void of the original submission.

How do I know when to Resubmit a Claim?

1a: Submit a Corrected Claim after receiving an 835 showing claim was paid or denied.					
	EDI 1500	Paper 1500	EDI UB	Paper UB	
Use	2300, CLM05-	Field 22, 1st	2300, CLM05-	Field 8, 4 th	
frequency 7	3=7	character=7	3=7	character=7	
for replacing					
a claim					
Use	2300, CLM05-	Field 22, 1st	2300, CLM05-	Field 8, 4 th	
Frequency 8	3=8	character=8	3=8	character=8	
to void or					
cancel a					
prior claim					
Always	2300, REF01= F8	Field 22,	2320, REF01=F8	Field 64, characters 1-	
Submit the	and REF02= the	characters 2-13	and REF02=	12.	
Original	original claim		original claim		
Claim	number from the		number from the		
Number	835		835		
1b: Submit (o	r Re-Submit) a Clai	m after receiving	an 835 showing cl	-	
	Address the	Address the	Address the	Address the rejection	
	rejection	rejection	rejection	reason(s) and re-	
	reason(s) and re-	reason(s) and	reason(s) and	submit the claim using	
	submit the claim	re-submit the	re-submit the	the same frequency	
	using the same	claim using the	claim using the	code originally	
	frequency code	same frequency	same frequency	submitted.	
	originally	code originally	code originally		
	submitted.	submitted.	submitted.		

In addition, adhering to the following claims filing best practices may reduce duplicate service denials and other unexpected processing results.

- 1. Submit all services on the corrected claim that were on the original claim plus the corrected information. This includes services that may have already paid on the original claim submission. The corrected claim will replace all of the information on the original claim. As an example, the original claim had two lines; the correction was to add a third line. Submit all three lines not just the third line you are attempting to add.
- 2. Do not submit corrected services from multiple claims on one corrected claim.
- 3. Do not submit a corrected claim if additional information is requested, such as medical records, UNLESS a change is made to the original claim submission.
- 4. When changing a member ID number for a processed claim: Submit a voided claim (frequency 8) canceling charges for the original claim, AND submit a new claim with the correct member ID number.
- 5. Always provide the appropriate original claim number associated with the corrected claim.
- 6. Apply the appropriate frequency code in the defined location of the 1500/UB claim form,
- 7. Handwriting or stamping the words "corrected, resubmitted or voided" on the paper claim will cause the claim to be rejected.

Providers using electronic data interchange (EDI) can submit "Professional" corrected claims* electronically rather than via paper to the Plan.

*Corrected claims are resubmissions of an existing claim with a specific change that you have made, such as changes to CPT codes, diagnosis codes or billed amounts. It is not a request to review the processing of a claim. The successful submission of a corrected claim will cause the retraction and complete replacement of the original claim.

Your EDI clearinghouse or vendor needs to:

- ✓ Use "7" for replacement of a prior claim utilizing bill type in loop 2300, CLM05-03 (837P). Use "8" to void a prior claim
- ✓ Include the original claim number in loop 2300, segment REF01=F8 and REF02=the original claim number; no dashes or spaces.
- ✓ **Do** include the plan's claim number in order to submit your claim with the 7 or 8.
- ✓ Corrected claims for which the original claim number cannot be validated will be rejected.
- ✓ **Do** use this indicator for claims that were previously processed (approved or denied)
- ✓ **Do Not** use this indicator if the corrected claim is for a different member ID or Provider Tax ID. The original claim must be voided and a new claim submitted for these situations.
- ✓ **Do not** use this indicator for claims that contained errors and were not processed (rejected upfront)
- ✓ **Do not** submit corrected claims electronically and via paper at the same time
 - o For more information, please contact the EDI Technical Assistance at the appropriate number:

EDI Technical Assistance					
Plan	AmeriHealth	AmeriHealth	AmeriHealth	First Choice Next	
	Caritas Next	Caritas Next	Caritas Next	(South Carolina)	
	(Delaware)	(Florida)	(North Carolina)		
Provider	1-833-301-3377	1-833-983-3577	1-855-266-0219	1-833-986-7277	
Services					

 Providers using our NaviNet portal, (<u>www.navinet.net</u>) can view their corrected claims. You may open a claims investigation via NaviNet with the claims adjustment inquiry function.

Providers using electronic data interchange (EDI) can submit "Institutional" corrected claims electronically rather than via paper to the Plan.

Your EDI clearinghouse or vendor needs to:

0

- ✓ Use "7" for replacement of a prior claim utilizing bill type in loop 2300, CLM05-03 (837P). Use "8" to void a prior claim
- ✓ Include the original claim number in Loop 2300, segment REF01=F8 and REF02=the original claim number; no dashes or spaces.
- ✓ **Do** include the plan's claim number in order to submit your claim with the 7 or 8.
- ✓ Corrected claims for which the original claim number cannot be validated will be rejected.
- ✓ **Do** use this indicator for claims that were previously processed (approved or denied)
- ✓ **Do Not** use this indicator if the corrected claim is for a different member ID or Provider Tax ID. The original claim must be voided and a new claim submitted for these situations.
- ✓ **Do not** use this indicator for claims that contained errors and were not processed (rejected upfront)
- ✓ **Do not** submit corrected claims electronically and via paper at the same time
 - o For more information, please contact EDI Technical Assistance at:

EDI Technical Assistance					
Plan	AmeriHealth	AmeriHealth	AmeriHealth	First Choice Next	
	Caritas Next	Caritas Next	Caritas Next	(South Carolina)	
	(Delaware)	(Florida)	(North Carolina)		
Phone	1-833-301-3377	1-833-983-3577	1-855-266-0219	1-833-986-7277	

 Providers using our NaviNet portal, (<u>www.navinet.net</u>) can view their corrected claims. You may open a claims investigation via NaviNet with the claims adjustment inquiry function.

Send corrected or resubmitted claims on paper to:

Claims Mailing Instructions					
Plan	AmeriHealth	AmeriHealth	AmeriHealth	First Choice Next	
	Caritas Next	Caritas Next	Caritas Next	(South Carolina)	
	(Delaware)	(Florida)	(North Carolina)		
Provider	PO BOX 7425	PO BOX 7344	PO Box 7412	PO BOX 7186	
Claims	London, KY 40742-	London, KY	London, KY,	London, KY 40742-	
Submission	7425	40742-7344	40742-7412	7186	

Claims *originally rejected for missing or invalid data elements* must be corrected and re-submitted within 180 calendar days from the date of service. Rejected claims are not registered as received in the claim processing system.

Before resubmitting claims, check the status of both your original and corrected claims online at www.navinet.net. You may open a claims investigation via NaviNet with the claims adjustment inquiry function.

Corrected Professional claims can be resubmitted electronically using the appropriate bill type to indicate that it is a corrected claim.

Provider NPI number validation is not performed at Change Healthcare. Change Healthcare will reject claims for provider NPI only if the provider number fields are empty.

The Plan's Provider ID is recommended as follows:

837P - Loop 2310B, REF*G2[PIN]

837I - Loop 2310A, REF*G2 [PIN]

Electronic Claim Payment Options

Change Healthcare is now partnering with ECHO Health, Inc. (ECHO Health), a leading innovator in electronic payment solutions, to offer more electronic payment options to our healthcare providers so that they can select the payment method that best suits their accounts receivable workflow.

Electronic payment options offered are Virtual Credit Card (VCC), Electronic Funds Transfer (EFT), and MedPay (MPX).

Virtual Credit Card (VCC)

Echo Health offers Virtual Credit Cards as an optional payment method. Virtual Credit Cards are randomly generated, temporary credit card numbers that are either faxed or mailed to providers for claims reimbursement. Major advantages to VCC are that providers do not have to enroll or fill out multiple forms in order to receive VCC payments, and personal information, like practice bank account information, will never be requested. Providers will also be able to access their payment the day the VCC is received. In the future, Plan providers who are not currently registered to receive payments electronically will receive VCC payments as their default payment method, instead of paper checks. Your office will receive either faxed or mailed VCC payments, each containing a VCC with a number unique to that payment transaction, with an instruction page for processing and a detailed Explanation of Payment /Remittance Advice (EOP/RA). **Normal transaction fees apply based on your merchant acquirer relationship.** If you do not wish to receive your claim payments through VCC, you can opt out by contacting ECHO Health directly at **1-888-492-5579**.

Electronic Funds Transfers (EFT)

Electronic funds transfers allow you to receive your payments directly in the bank account you designate rather than receiving them by VCC or paper check. When you enroll in EFT, you will automatically receive electronic remittance advices (ERAs) for those payments. All generated ERAs and a detailed explanation of payment for each transaction will also be accessible to download from the ECHO provider portal (www.providerpayments.com). If you are new to EFT, you will need to enroll with ECHO Health for EFT from the Plan.

<u>Please note</u>: Payment will appear on your bank statement from PNC Bank and ECHO as "PNC – ECHO".

To sign-up to receive EFT from the Plan visit https://enrollments.ECHOhealthinc.com/efteradirect/enroll. There is no fee for this service.

To sign-up to receive EFT from all of your payers processing payments on the Settlement Advocate platform, visit https://enrollments.ECHOhealthinc.com. A fee for this service may be required.

If you have questions regarding how to enroll in EFT, please reference the AmeriHealth Caritas Next EFT Enrollment Guide (https://www.keystonefirstpa.com/pdf/provider/claims-billing/eft/eft-enrollment-guide.pdf)

MedPay (MPX)

Offered in partnership with Deluxe Corporation, this payment option includes the digital presentment of three payment modalities – 1) eCheck; 2) VCC; or 3) EFT/ACH. This option is specifically targeted to providers who have never enrolled for ACH (EFT) and have opted-out of VCC. Providers who do not want to receive MPX should enroll in EFT immediately following opting out of VCC.

Please note: If you have enrolled for MPX with another payer, you will continue to receive your payments through your MPX portal.

Paper

To receive paper checks and paper EOPs, you must opt out of the Virtual Card Services by contacting ECHO Health at 1-888-492-5579, after your initial virtual card payment is received.

Electronic Remittance Advice (ERA)

AmeriHealth Caritas Next now also offers ERAs (also referred to as an 835 file) through Change Healthcare/ECHO Health. To receive ERAs from Change Healthcare and ECHO, you will need to include both the Change Healthcare AmeriHealth Caritas Next payer ID and the ECHO payer ID **58379**. Contact your practice management/hospital information system for instructions on how to receive ERAs from AmeriHealth Caritas Next under Payer ID and the ECHO Payer ID **58379**. If your practice management/hospital information system is already set up and can accept ERAs from AmeriHealth Caritas Next, then it is important to check that the system includes both AmeriHealth Caritas Next payer ID and ECHO Heath Payer ID **58379** for ERAs.

AmeriHealth Caritas Next and First Choice Next Plan Payer IDs				
Plan	AmeriHealth	AmeriHealth	AmeriHealth	First Choice Next
	Caritas Next	Caritas Next	Caritas Next	(South Carolina)
	(Delaware)	(Florida)	(North Carolina)	
Payer ID	47073	45408	83148	57103

If you are not receiving any payer ERAs, please contact your current practice management/hospital information system vendor to inquire if your software has the ability to process ERAs. Your software vendor is then responsible for contacting Change Healthcare to enroll for ERAs under both the Plan's Payer ID and ECHO Health Payer ID **58379**

AmeriHealth Caritas Next and First Choice Next Plan Payer IDs				
Plan	AmeriHealth	AmeriHealth	AmeriHealth	First Choice Next
	Caritas Next	Caritas Next	Caritas Next	(South Carolina)
	(Delaware)	(Florida)	(North Carolina)	
Payer ID	47073	45408	83148	57103

If your software does not support ERAs or you continue to reconcile manually, and you would like to start receiving ERAs only, please contact the ECHO Health Enrollment team at **1-888.834.3511**.

For enrollment support, please contact ECHO Health Inc. at **1-888.834.3511**.

If you have additional questions regarding VCC, EFT, or ERAs, please reference our FAQ or call Echo Health Support team at 1-888-492-5579.

For additional detailed resources visit our website at: AmeriHealth Caritas
Next>Provider>Claims and billing>Electronic claims submission, payment, and remittance
advice services

- EFT Enrollment Guide
- Quick Guide
- FAQ

Tips for Accurate Diagnosis Coding: How to Minimize Retrospective Chart Review

We must obtain health status documentation from the diagnoses contained in claims data.

Why are retrospective chart reviews necessary?

Although the Plan captures information through claims data, certain diagnosis information is commonly contained in medical records but is not reported via claim submission. Complete and accurate diagnosis coding will minimize the need for retrospective chart reviews.

What is the significance of the ICD-10-CM Diagnosis code?

International Classification of Diseases-10th Edition-Clinical Modification (ICD-10-CM) codes are identified as 3-digit to 7-digit alpha-numeric codes used to describe the clinical reason for a patient's treatment and a description of the patient's medical condition or diagnosis (rather than the service performed).

- Chronic diseases treated on an ongoing basis may be coded and reported as many times as the patient receives treatment and care for the condition(s).
- Do not code conditions that were previously treated and no longer exist. However, history codes may be used as secondary codes if the historical condition or family history has an impact on current care or influences treatment.
- Per the ICD-10-CM Official Guidelines for Coding and Reporting (October, 1, 2015), providers must code all documented conditions that were present at time of the encounter/visit, and require or affect patient care treatment or management.

Have you coded for all chronic conditions for the member?

Examples of disease conditions that should always be considered and included on the submission of the claim if they coexist at the time of the visit:

Amputation status Bipolar disorder Cerebral vascular disease COPD

Chronic renal failure
Congestive heart failure

CAD Depression Diabetes mellitus Dialysis status Drug/alcohol psychosis Drug/alcohol dependence

HIV/AIDS

Hypertension Lung, other severe cancers Metastatic cancer, acute leukemia Multiple sclerosis Paraplegia Quadriplegia Renal failure Schizophrenia

Simple chronic bronchitis Tumors and other cancers (Prostate, breast, etc.)

What are your responsibilities?

Physicians must accurately report the ICD-10-CM diagnosis codes to the highest level of specificity.

- For example, a diabetic with neuropathy should be reported with the following primary and secondary codes:
 - o E11.40 Diabetes with neurological manifestations and E08.40 for diabetic polyneuropathy

Accurate coding can be easily accomplished by keeping accurate and complete medical record documentation.

Documentation Guidelines

- Reported diagnoses must be supported with medical record documentation.
- Acceptable documentation is clear concise, consistent, complete, and legible.

Physician Documentation Tips

- ✓ First list the ICD-10CM code for the diagnosis, condition, problem or other reason for the encounter visit shown in the medical record to be chiefly responsible for the services provided.
- ✓ Adhere to proper methods for appending (late entries) or correcting inaccurate data entries, such as lab or radiology results.
- ✓ Strike through, initial, and date. Do not obliterate.
- ✓ Use only standard abbreviations.
- ✓ Identify patient and date on each page of the record.
- ✓ Ensure physician signature and credentials are on each date of service documented.
- ✓ Update physician super bills annually to reflect updated ICD-10CM coding changes, and the addition of new ICD-10CM codes.

Physician Communication Tips

• When used, the SOAP note format can assist both the physician and record reviewer/coder in identifying key documentation elements.

SOAP stands for:

Subjective: How the patients describe their problems or illnesses.

Objective: Data obtained from examinations, lab results, vital signs, etc.

Assessment: Listing of the patient's current condition and status of all chronic conditions. Reflects how the objective data relate to the patient's acute problem.

Plan: Next steps in diagnosing problem further, prescriptions, consultation referrals, patient education, and recommended time to return for follow-up.

Supplemental Information:

Allergy Testing/Immunotherapy

Ambulance

Anesthesia

Audiology

Chiropractic Care

Dialysis

Durable Medical Equipment (DME)

Factor Carve Out

Family Planning

Home Health Care (HHC)

Infusion Therapy

Injectable Drugs

Maternity

Multiple Surgical Reduction Payment Policy

Physical/Occupational/Speech Therapies

Termination of Pregnancy

Most Common Claims Errors

Ambulance

Ground and Air Ambulance Services are billed on CMS 1500 or 837 Format

When billing for Procedure Codes A0425 – A0429 and A0433 – A0434 for Ambulance Transportation services, the provider must also enter a valid 2-digit modifier at the end of the associated 5-digit Procedure Code. Different modifiers may be used for the same Procedure Code.

- Providers must bill the transport codes with the appropriate destination modifier.
- Mileage must also be billed with the ambulance transport code and be billed with the appropriate transport codes.
- Providers who submit transport codes without a destination modifier will be denied for invalid/missing modifier.

- Providers who bill mileage alone will be denied for invalid/inappropriate billing.
- Mileage when billed will only be paid when billed in conjunction with a PAID transport code.
- A second trip is reimbursed if the recipient is transferred from first hospital to another hospital on same day in order to receive appropriate treatment. Second trip must be billed with a (HH) destination modifier.
- For 837 claims, all ambulance details are required. Ambulance Transport information; Ambulance Certification; pick-up and drop-off locations.

<u>Procedure Code Modifiers</u>: The following procedure code modifiers are required with all transport procedure codes. The first place alpha code represents the origin and the second place alpha code represents the client's destination. Codes may be used in any combination unless otherwise noted.

- D Diagnostic or therapeutic site (other than physician's office or hospital)
- E Residential, domiciliary or custodial facility (other than skilled nursing facility)
- G Hospital-based dialysis facility (hospital or hospital-related)
- H Hospital
- I Site of transfer (e.g., airport or helicopter pad) between modes of ambulance transport
- J Non hospital-based dialysis facility
- N Skilled nursing facility
- P Physician's office (includes HMO non-hospital facility, clinic, etc.)
- R Residence
- S Scene of accident or acute event
- X (DESTINATION CODE ONLY) Intermediate stop at physician's office enroute to the hospital (includes HMO non-hospital facility, clinic, etc.)

Anesthesia

Procedure codes in the Anesthesia section of the Current Procedural Terminology manual are to be used to bill for surgical anesthesia procedures.

- Anesthesia claims must be submitted using anesthesia (ASA) procedure codes only (base plus time units);
- All services must be billed in minutes;
- 15 minute time increments will be used to determine payment.

Audiology

Audiology services must be billed on a CMS 1500 claim form or via 837P.

Chemotherapy

- Services may be billed electronically via 837 electronic format or via paper on a CMS 1500 or UB-04.
- Providers are to use the appropriate chemotherapy administration procedure code in addition to the "J-code" for the chemotherapeutic agent.

• If a significant separately identifiable Evaluation and Management service is performed, the appropriate E/M procedure code may also be reported.

Chiropractic Care

- Claims for chiropractic services are billed on a CMS 1500 or via 837 electronic format.
- First visit does not require a referral or prior authorization. Subsequent visits require prior authorization.
- Must bill appropriate CPT code and modifiers.
- Claims submitted with the following CPT codes: 98940, 98941, 98942 and 98943 must be billed with the required modifier for active treatment in an office setting.
- Modifier: AT (Active Treatment).

All Chiropractic claims submitted without the required modifier will be denied. Dialysis

- Reimbursement for dialysis services must be billed using the UB-04 claim form or via 837I electronic format.
- The Plan's Claims Department will automatically adjudicate Claims for payment for cumulative monthly amounts of erythropoietin equal to or less than 50,000 units. Dialysis centers and/or physicians will be required to submit documentation to the Plan Specialty Drug Program to establish the medical necessity of cumulative monthly doses of erythropoietin **greater** than 50,000 units. With the exception of facilities contracted at a case rate for Epogen, units over these amounts require Prior Authorization and will be denied if they are billed without an authorization. Once a specific dose is authorized, it will be approved for up to three months.
- Epogen must be reported with revenue code 634 and revenue code 635.

Durable Medical Equipment

- Services are billed on a CMS 1500 claim form.
- An "RR" modifier is required for all rentals.
- Repair codes on the DME Fee Schedule require the submission of procedure code K0739.
- Refer to the Provider Manual for DME authorization rules and guidelines.
- Program Exceptions codes K0868 through K0891 will be reviewed on a case by case basis.
- Benefit Exceptions items/services not listed on the Plan's DME fee schedule will be reviewed on an individual basis based on coverage, benefit guidelines, and medical necessity.
- Miscellaneous codes will not be used if an appropriate code is on the Plan's First DME fee schedule.

Family Planning

Members are covered for Family Planning Services without a referral or Prior Authorization from the Plan. Members may self-refer for routine Family Planning Services and may go to any physician or clinic, including physicians and clinics not in the Plan's Network. Members who have questions or need help locating a Family Planning Services provider can be referred to Member Services at

Sterilization

Sterilization is defined as any medical procedure, treatment or operation for the purpose of rendering an individual permanently incapable of reproducing. Sterilization for members under age 21 is not covered. Hysterectomy for sterilization is also not covered.

A member seeking sterilization must voluntarily give informed consent and the provider must submit the appropriate consent form at the same time as the claim submission for these services.

Home Health Care (HHC)

- Provider must bill on CMS 1500, UB04, 837 electronic format (whichever format is designated in their Plan contract).
- When billing on a UB04, bill the appropriate revenue code for the homecare service.
- Providers must bill the appropriate modifier in the first position when more than one modifier is billed.
- Refer to NDC instructions in the manual.

Infusion Therapy

- Drugs administered by physician or outpatient hospital require prior authorization.
- Drugs require the provider to also bill the NDC and related NDC information.
- Failure to bill the NDC required information will result in denial.

Injectable Drugs

All drugs billed are required to be submitted with NDC information and may be submitted via CMS-1500 or 837 electronic format. Refer to NDC instructions in Supplemental Information section on pages 36-37.

The NDC number and a valid HCPCS code for drug products are required on both the 837 electronic format and the CMS-1500 for reimbursable medications. For 837I claims, submit only one NDC per line; Change Healthcare only considers the first NDC on a claim line.

Maternity

- Prenatal care providers are encouraged to complete the plan pregnancy l assessment/risk form to assess risk for each expectant mother.
- The form is available the forms section of the appropriate the AmeriHealth Caritas Next and First Choice Next websites. .
- The completed form should be faxed to Bright Start at the number at the bottom of the form within <u>seven calendar days</u> of the date of the prenatal visit as indicated on the form. Upon submission of the form, you will receive an authorization number for your obstetrics visits for your patient.

•

- Prenatal visits with a pregnancy diagnosis must be billed separately from the actual delivery.
 Postpartum visits must be billed with a pregnancy diagnosis and performed within 21 to 56 days after the delivery.
- Postpartum visit(s) with a pregnancy diagnosis must be performed within <u>21 to 56</u> days after delivery.

Multiple Surgical Reduction Payment Policy

The Plans adhere to the following payment procedure:

- When two or more surgical inpatient or outpatient procedures are performed by the same practitioner on the same day, the practitioner will be reimbursed at 100% of the Medicare allowable rate for the highest allowable payment for one procedure and will be reimbursed 50% of the allowable rate for all subsequent procedures.
- When two or more surgical procedures are performed and anesthesia is provided by the same anesthesiologist during the <u>same period of hospitalization</u>, the anesthesiologist will be reimbursed at 100% for the highest allowable payment for one procedure and 50% of the

allowable amount for all subsequent procedures, when billed with the appropriate modifiers.

When two or more surgical procedures are performed during the <u>same surgical event</u>, and anesthesia is provided by the same anesthesiologist, the anesthesiologist should bill for the highest billable anesthesia procedure code. All anesthesia time must be allotted to that single anesthesia procedure code. No payment will be made for additional anesthesia procedures provided during that surgical event, with the exception of codes 01967, 01968, and 01969.

Physical/Occupational and Speech Therapies

Medically necessary services for habilitation and rehabilitation, including speech therapy, occupational therapy, and physical therapy must be ordered by a **physician** and delivered by appropriately licensed medical personnel. Services must be provided to help a person keep, learn, or improve skills and functioning of daily living. We will determine if the service is covered by reviewing both the skilled nature of the service and the need for **physician** management. These services may be provided in an inpatient or outpatient setting. Therapy services may be billed on a UB-04 or CMS 1500 claim form or via 837 electronic format.

In order to debit the services properly, **providers are required to include Modifier 96 or 97 with claim submission**.

- Modifier 96: Habilitative Services
 - Helps an individual keep, learn, or improve skills and functioning for daily living.
- Modifier 97: Rehabilitative Services
 - Helps individual keep, get back, or improve skills and functioning of daily living that been lost or impaired because the individual was sick, hurt, or disabled.
- Modifer GP: Services delivered under an outpatient physicial therapy plan of care.
- Modifier GO: Services delivered under an outpatient occupational therapy plan of care.
- Modifier GN: Services delivered under an outpatient speech language pathology plan of care.

Provider Preventable Conditions and Critical Incidents

All critical incidents require notification to the Plan immediately or as soon as reasonably possible following the incident. A critical incident includes but is not limited to the following incidents:

- Unexpected death of a member, including deaths occurring in any suspicious or unusual manner, or suddenly when the deceased was not attended by a physician;
- Suspected physical, mental or sexual mistreatment, abuse and/or neglect of a member;
- Suspected theft or financial exploitation of a member;
- Severe injury sustained by a member;
- Medication error involving a member; or
- Inappropriate/unprofessional conduct by a provider involving a member.

In addition to the list above, critical incidents include Sentinel and Never events as defined below:

• **Sentinel Event** – Real-time identification of an unexpected occurrence that causes a member death or serious physical or psychological injury, or risk thereof, that included permanent loss of function. This includes medical equipment failures that could have caused a death and all attempted suicides. These events are referred to as "sentinel"

because they signal the need for immediate investigation and response. The terms "sentinel event" and "medical error" are not synonymous; not all sentinel events occur because of an error and not all errors result in sentinel events. Examples of a sentinel event include:

- o Maternal death after delivery.
- o Suicide while inpatient.
- **Never Event** Reportable adverse events that are serious, largely preventable, and of concern to both the public and health care providers for the purpose of public accountability. These events are clearly identifiable and measurable. Never events are also considered sentinel events, as defined above. Examples of Never Events include:
 - o Surgery performed on the wrong patient.
 - o Surgery on the wrong body part.
 - o Unintended retention of a foreign object after surgery.

See www.CMS.gov for a complete list.

Provider Preventable Conditions Reimbursemet

The Plans comply with the Patient Protection and Affordable Care Act of 2010 (ACA) in regard to the reimbursement of Provider Preventable Conditions (PPCs). The ACA defines PPCs in two distinct categories: Health Care Acquired Conditions and Other Provider-Preventable Conditions.

Health Care Acquired Conditions

The category of Health Care Acquired Conditions (HCAC) applies to the plans inpatient hospital settings only. Under this category, the Plans do not reimburse providers for procedures when any of the following conditions are not present upon admission in an inpatient setting, but subsequently acquired in that setting:

- Foreign Object Retained After Surgery
- Air Embolism
- Blood Incompatibility
- Catheter Associated Urinary Tract Infection
- Pressure Ulcers (Decubitus Ulcers)
- Vascular Catheter Associated Infection
- Mediastinitis After Coronary Artery Bypass Graft (CABG)
- Hospital Acquired Injuries (fractures, dislocations, intracranial injury, crushing injury, burn and other unspecified effects of external causes)
- Manifestations of Poor Glycemic Control
- Surgical Site Infection Following Certain Orthopedic Procedures
- Surgical Site Infection Following Bariatric Surgery for Obesity
- Deep Vein Thrombosis and Pulmonary Embolism Following Certain Orthopedic Procedures Except for Pediatric and Obstetric Populations

Other Provider Preventable Conditions

- Post-operative death in a normal healthy patient.
- Death/disability associated with use of contaminated drugs, devices, or biologics.
- Death/disability associated with use of device, other.
- Death/disability associated to medication error.
- Maternal death/disability with low-risk delivery.

- Death/disability associated with hypoglycemia.
- Death/disability associated with hyperbilirubinemia in neonates.
- Death/disability due to wrong oxygen or gas.

Never events:

- Surgery on a wrong body part or site.
- Wrong surgery on a patient.
- Surgery on the wrong patient.

The Plans monitor the quality and appropriateness of care provided to its members by hospitals, clinics, physicians, home health care agencies and other providers of health care services. The purpose of monitoring care is to identify those unusual and unexpected occurrences involving death or serious physical or psychological injury, or the risk thereof, or which otherwise adversely affects the quality of care and service, operations, assets, or the reputation of the Plan.

The Plans's goals are to:

- Improving patient care, treatment and services and preventing unusual occurrences;
- Focus the attention of the organization on understanding the causes that underlie the event, and on changing systems and processes to reduce the probability of such an event in the future; and,
- Increase general knowledge about unusual occurrences, their causes and strategies for prevention.

Reporting Critical Incidents

Providers are expected to report critical incidents, as described above, to the Plan in real-time. The Plan recognizes that the safety of the involved member is the primary goal of the treating practitioner; therefore, allowance is made for the stabilization of the member prior to reporting. All critical incidents must be reported to the Plan within 24 hours of occurrence through the identified critical incident reporting process noted earlier.

The Planswill not take punitive action or retaliate against any person for reporting the occurrence of critical incidents. The practitioners involved will be offered the opportunity to present factors leading to the event and to respond to any questions arising from the review of the critical incident.

Once a Plan staff member identifies or is notified of a critical incident, as defined above, the following procedures will take place to investigate and address the occurrence:

- 1. The Quality Management department is notified of the event via an incident report, telephone, or email as soon as reasonably possible after identification of the occurrence.
- 2. The Quality Management Director will collaborate with the Market Chief Medical Officer and investigate as appropriate. Certain occurrences may require review of medical records to assist in the investigation.
- 3. The Quality Management department leads the investigation, analysis, and reporting of all identified unusual occurrences.
- 4. All critical incidents require root cause analysis. Root cause analysis is a process for identifying the basic or causal factors that underlie variation in performance, including the occurrence or possible occurrence of an unusual event. A root cause analysis focuses

- primarily on systems and processes, not on individual performance.
- 5. As appropriate, issues are identified for correction and corrective action plans are developed by the provider to prevent reoccurrence of the event. The corrective action plan will identify strategies that the organization intends to implement in order to reduce the risk of similar events occurring in the future. The corrective action plan by the provider will address responsibility for implementation, oversight, time lines and strategies for measuring the effectiveness of the actions.
- 6. As appropriate, and as required by applicable law, the plans will notify state and federal agencies of critical incidents.
- 7. As appropriate, information from the investigation of critical incidents will be provided to the Credentialing Committee to support the re-credentialing process.

Reporting Provider Preventable Conditions

Please refer to the "Claims Submission Protocols and Standards" section of the *Provider Manual* for more information regarding the plans's policy on provider preventable conditions and how to report such conditions via the claims process.

To report suspected abuse or neglect, please contact the Plan's provider services number indicated below:

Provider Services Phone Number				
Plan	AmeriHealth	AmeriHealth	AmeriHealth	First Choice Next
	Caritas Next	Caritas Next	Caritas Next	(South Carolina)
	(Delaware)	(Florida)	(North	
			Carolina)	
Provider	1-833-301-3377	1-833-983-3577	1-855-266-0219	1-833-986-7277
Services				

Reimbursement Policy

Prospective Claims Editing Policy

- The plans' claim payment policies, and the resulting edits, are based on guidelines from established industry sources such as the Centers for Medicare and Medicaid Services (CMS), the American Medical Association (AMA), State regulatory agencies and medical specialty professional societies. In making claim payment determinations, the health plan also uses coding terminology and methodologies that are based on accepted industry standards, including the Healthcare Common Procedure Coding System (HCPCS) manual, the Current Procedural Terminology (CPT) codebook, the International Statistical Classification of Diseases and Related Health Problems (ICD) manual and the National Uniform Billing Code (NUBC).
- Other factors affecting reimbursement may supplement, modify or in some cases, supersede
 medical/claim payment policy. These factors may include, but are not limited to: legislative
 or regulatory mandates, a provider's contract, and/or a member's eligibility to receive
 covered health care services.

Retroactive Denials

A retroactive denial is the reversal of a previously paid claim, pursuant to which the member or other third party then becomes responsible for payment.

Claims may be denied retroactively even after the member has obtained services from the provider based on retroactive changes to eligibility, reasons for which may include, but are not limited to failure to pay premiums and instructions from the Marketplace.

Termination of Pregnancy

First and second trimester terminations of pregnancy require prior authorization and are covered in the following two circumstances:

- 1. The member's life is endangered if she were to carry the pregnancy to term; or
- 2. The pregnancy is the result of an act of rape or incest.
 - Submit the physician's certification on the Abortion Justification Form and the complete
 medical record. The form must be completed in accordance with the instructions and
 must accompany the claims for reimbursement. All claims and certification forms will
 be retained by the Plan.
 - Submit the Abortion Justification Form with the claim for reimbursement. The Physician's Abortion Justification Form must be submitted in accordance with the instructions on the certification/form. The claim form, medical records and Abortion Justification form will be retained by the Plan.

Submit claims and all appropriate forms to:

Plan	AmeriHealth Caritas Next (Delaware)	AmeriHealth Caritas Next (Florida)	AmeriHealth Caritas Next (North Carolina)	First Choice Next (South Carolina)
Provider	PO BOX 7425	PO BOX 7344	PO Box 7412	PO BOX 7186
Claims	London, KY 40742-	London, KY	London, KY,	London, KY 40742-
Submission	7425	40742-7344	40742-7412	7186

Most Common Claims Errors for CMS-1500

Field #	CMS-1500 (02/12) Field/Data Element	"Reject Statement" (Reject Criteria)
2	Patient's Name	"Member name is missing or illegible." (If first and/or last name are missing or illegible, the claim will be rejected.)
3	Patient's Birth Date	"Member date of birth (DOB) is missing." (If missing month and/or day and/or year, the claim will be rejected.)
3	Patient's Birth Sex	"Member's sex is required." (If no box is checked, the claim will be rejected.)
4	Insured's Name	"Insured's name missing or illegible." (If first and/or last name is missing or illegible, the claim will be rejected.)
5	Patient's Address(number, street, city, state, zip+4) phone	"Patient address is missing." (If street number and/or street name and/or city and/or state and/or zip+4 are missing, the claim will be rejected.)
6	Patient Relationship to Insured	"Patient relationship to insured is required." (If none of the four boxes are selected, the claim will be rejected.)
7	Insured's Address(number, street, city, state, zip+4) phone	"Insured's address is missing." (If street number and/or street name and/or city and/or state and/or zip+4 are missing, the claim will be rejected.)
21	Information related to Diagnosis/Nature of Illness/Injury	"Diagnosis code is missing or illegible." (The claim will be rejected.)
24	Supplemental Information	"National Drug Code (NDC) data is missing/incomplete/invalid." (The claim will be rejected if NDC data is missing incomplete, or has an invalid unit/basis of measurement.)
24A	Date of Service	"Date of service (DOS) is missing or illegible." (The claim will be rejected if both the" From" and "To" DOS are missing. If both "From" and "To" DOS are illegible, the claim will be rejected. If only the "From" or "To" DOS is billed, the other DOS will be populated with the DOS that is present.)
24B	Place of Service	"Place of service is missing or illegible." (Claim will be rejected.)
24D	Procedure, Services or Supplies	"Procedure code is missing or illegible." (Claim will be rejected.)

Field #	CMS-1500 (02/12) Field/Data Element	"Reject Statement" (Reject Criteria)
24E	Diagnosis Pointer	"Diagnosis (DX) pointer is required on line" [lines 1-6]. (For each service line with a "From" DOS, at least one diagnosis pointer is required. If the DX pointer is missing, the claim will be rejected.)
24F	Line item charge amount	"Line item charge amount is missing on line" [lines 1-6]. (If a value greater than or equal to zero is not present on each valid service line, claim will be rejected.)
24G	Days/Units	"Days/units are required on line" [lines 1-6]. (For each line with a "From" DOS, days/units are required. If a numeric value is not present on each valid service line, claim will be rejected.)
24J	Rendering Provider identification	"National provider identifier (NPI) of the servicing/rendering provider is missing, or illegible." (If NPI is missing or illegible, claim will be rejected.)
26	Patient Account/Control Number	"Patient Account/Control number is missing or illegible" (If missing or illegible, claim will reject)
27	Assignment Number	"Assignment acceptance must be indicated on the claim." (If "Yes" or "No" is not checked, the claim will be rejected.)
28	Total Claim Charge Amount	"Total charge amount is required." (If a value greater than or equal to zero is not present, the claim will be rejected.)
31	Signature of physician or supplier including degrees or credentials	"Provider name is missing or illegible." (If the provider name, including degrees or credentials, and date is missing or illegible, the claim will be rejected.)
33	Billing Provider Information and Phone number	"Billing provider name and/or address is missing or incomplete." (If the name and/or street number and/or street name and/or city and/or state and/or zip+4 are missing, the claim will be rejected.)
33	Billing Provider Information and Phone number	"Field 33 of the CMS1500 claim form requires the provider's physical service address including the full 9 character ZIP code + 4." (If a PO Box is present, the claim will be rejected.)

Most Common Claims Errors for UB-04

e: .l.l.u	UB-04 Field/Data	"Reject Statement" (Reject Criteria)
Field #	Element	Effective January 1, 2018
1	Billing Provider Name, Address and Telephone Number	"Billing provider name and/or address missing or incomplete." (If the name and/or street number and/or street name and/or city and/or state and/or zip are missing, the claim will be rejected.)
1	Billing Provider Name, Address and Telephone Number	"Field 1 of the UB04 claim form requires the provider's physical service address." (If a PO Box is present, the claim will be rejected.)
3a	Patient Account/ Control Number	"Patient account/control number is missing or illegible." (If the number is missing or illegible, the claim will be rejected.)
4	Type of Bill	If claim is a resubmission, include frequency code as the last digit. Include original claim number in Field 64. (If frequency code is missing or invalid, the claim will be rejected.)
8b	Patient Name	"Member name is missing or illegible." (If first and/or last name are missing or illegible, the claim will be rejected.)
9а-е	Patient Address	"Patient address is missing." (If street number and/or street name and/or city and/or state and/or zip are missing, the claim will be rejected.)
10	Patient Birth Date	"Member DOB is missing." (If missing month and/or day and/or year, the claim will be rejected.)
11	Patient Sex	"Member's sex is required" (If missing, the claim will be rejected.)
12	Admission Date	"Admission Date is missing or illegible." (Use the bill type table to identify if it is an inpatient (IP) or outpatient (OP) claim; If it is OP, do not reject claim. If it is IP and a valid date is not billed, the claim will be rejected.)
12	Admission Date	"Based on the date the claim was received, the admission date is a future date." (Use bill type table to identify if it is an IP or an OP claim. If it is OP, do not reject claim. If it is IP and a future date is billed, reject the claim.)
13	Admission Hour	"Admission hour is required." (Use bill type table to identify if it is an IP or OP claim. If it is OP, do not reject the claim. If it is IP and bill type is anything except 21x and a numeric value is not billed on the claim, the claim will be rejected.)
14	Admission Type	"Admission type is required." (If a numeric value is not present, claim will be rejected.)

Field #	UB-04 Field/Data	"Reject Statement" (Reject Criteria)
rieiu #	Element	Effective January 1, 2018
15	Point of Origin for Admission or Visit	"Point of Origin for admission or visit is missing." (If claim has any bill type except 14x and the field is blank, claim will be rejected.)
16	Discharge Hour	"Discharge hour is required." (Use type if bill table to determine if it is an IP or OP bill type. If IP, the frequency code is either 1 or 4, and this field is blank, claim will be rejected.)
17	Patient Discharge Status	"Patient discharge status is required." (If left blank, claim will be rejected.)
42	Revenue Code	"Revenue code is missing or illegible." (If the revenue code is missing or illegible, the claim will be rejected.)
45	Service Date	"DOS is missing or illegible." (Claim will be rejected if the field is blank on any service line and the claim is submitted with an OP bill type.)
45	Creation Date	"Creation date is missing or illegible." (If the creation date is missing or illegible, the claim will be rejected.)
46	Service Days/Units	"Days/units are required on line" [lines 1-22]. (For each line with a "From" DOS, days/units are required. If a numeric value is not present on each valid service line, the claim will be rejected.)
47	Line Item Charges	"Line item charge amount is missing on line" [lines 1-22]. (If a value greater than or equal to zero is not present, the claim will be rejected.)
47	Total Charges	" Total charge amount is missing. " (If a value greater than or equal to zero is not present, the claim will be rejected.)
50	Payer	"Payer name is required." (If left blank, the claim will be rejected.)
52	Release of Information	"Valid release of information certification indicator is required." (If blank or invalid, the claim will be rejected.)
53	Assignment of Benefits	"Valid assignment of benefits certification indicator is required." (If blank or invalid, the claim will be rejected.)
58	Insured's Name	"Member name is missing or illegible." (If first and/or last name are missing or illegible, the claim will be rejected.)
59	Patient's Relationship	"Valid patient's relationship to insured is required." (If blank or invalid, the claim will be rejected.)
64	Document Control Number (DCN)	If claim is a resubmission, include the original claim number. Note: include frequency code in Field 4. (If original claim number is missing or invalid, the claim will be rejected.)

Field #	UB-04 Field/Data Element	"Reject Statement" (Reject Criteria) Effective January 1, 2018
67A-Q	Other Diagnosis Codes and Present on Admission Indicator	"Diagnosis codes are missing or illegible." (If diagnosis codes are missing or illegible, the claim will be rejected.)
69	Admitting Diagnosis Code	"Admitting diagnosis code is missing or illegible." (If it is an IP claim and field is blank or illegible, the claim will be rejected.)
70	Patient's Reason for Visit	"Patient's reason for visit is missing." (If the claim is OP and field is blank, the claim will be rejected.)
74	Other/Procedure Date	"Based on the date the claim was received, procedure date is a future date." (Use the bill type table to identify if it is an IP or an OP claim; If it is OP, do not reject the claim; If it is IP and a future date is billed, reject the claim.)
74	Other/Procedure Date	"Procedure date is missing or illegible." (Use bill type table to identify if it is an IP or and OP claim. If OP, do not reject the claim. If IP and a valid date is not billed, reject the claim.)
76	Attending Provider Identifiers: Name and NPI	"Attending physician name and/or number is missing." (If attending physician name or NPI number are missing, the claim will be rejected.)
76	Attending Provider Qualifier	"Attending provider qualifier is missing/ invalid." (The claim will be rejected if the "Other provider ID" is present and either: 1.) The 'Qualifier' box is blank or 2.) A qualifier other than 0B/1G/G2 is present.
76	Attending Provider Other ID#	"Attending Provider NPI is missing." (The claim will be rejected if qualifier is present and Other ID box is blank.)

NOTES